


For Sublease- Through 2025

Industrial Space 87,000 SF



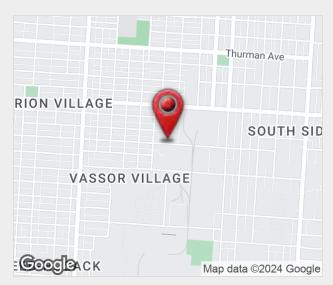
727 East Jenkins Avenue

Columbus, Ohio 43207

Property Features

- 87,000 SF Industrial Building For Sublease
- Up to 20' Ceiling Height
- Multiple Docks and Drive In Doors
- Heavy Electrical Power
- Easy Access to Local Freeways
- Nearby Downtown Columbus

Lease Rate: \$5.25 SF/Yr (MG)



For more information:

Dan Sheeran, Jr.

614 629 5228 • djsheeran@ohioequities.com

Mike Semon

614 629 5217 • msemon@ohioequities.com

Dan Sheeran

614 629 5216 • dsheeran@ohioequities.com


NO WARRANTY OR REPRESENTATION, EXPRESS OR IMPLIED, IS MADE AS TO THE ACCURACY OF THE INFORMATION CONTAINED HEREIN, AND THE SAME IS SUBMITTED SUBJECT TO ERRORS, OMISSIONS, CHANGE OF PRICE, RENTAL OR OTHER CONDITIONS, PRIOR SALE, LEASE OR FINANCING, OR WITHDRAWAL WITHOUT NOTICE, AND OF ANY SPECIAL LISTING CONDITIONS IMPOSED BY OUR PRINCIPALS NO WARRANTIES OR REPRESENTATIONS ARE MADE AS TO THE CONDITION OF THE PROPERTY OR ANY HAZARDS CONTAINED THEREIN ARE ANY TO BE IMPLIED.

NAI Ohio Equities 605 S Front Street, Columbus, OH 43215 614 224 2400

ohioequities.com



Exterior Photograph

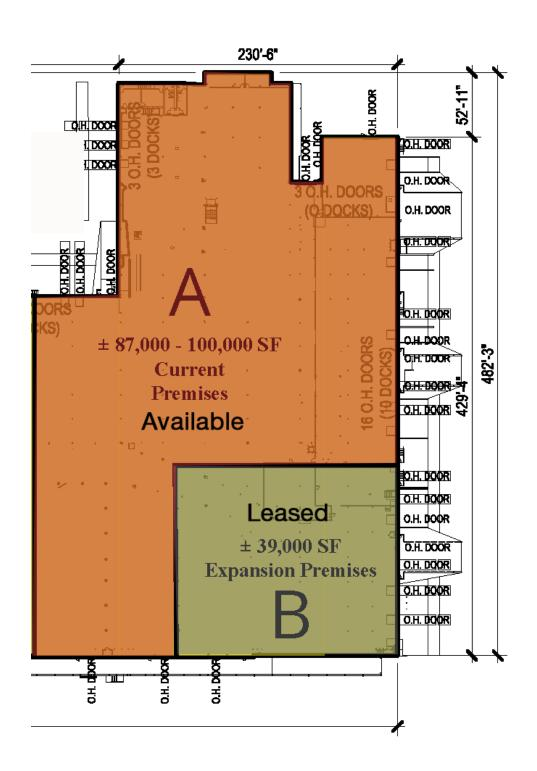




msemon@ohioequities.com



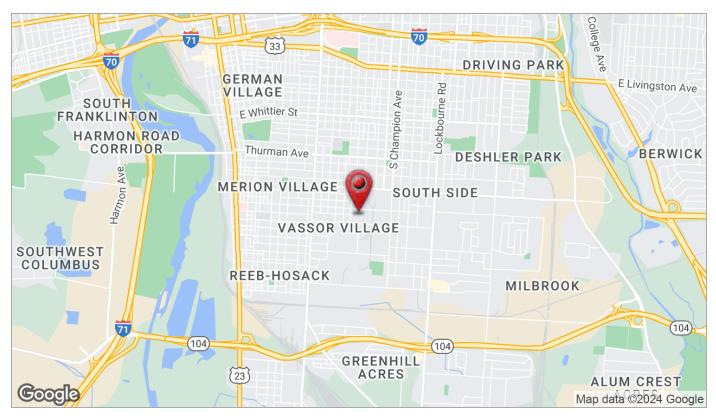
Building A Floor Plan







Locations Map





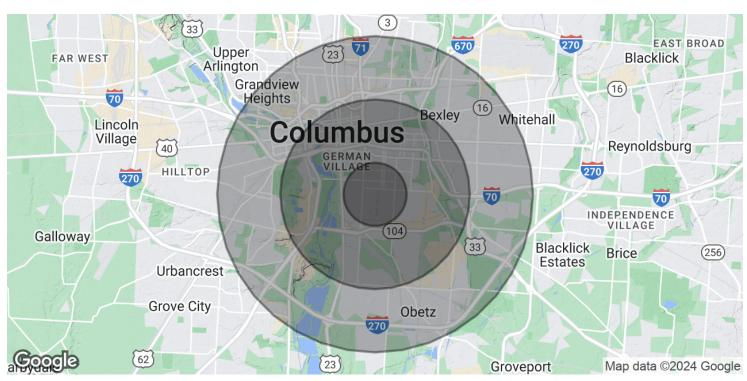


msemon@ohioequities.com

Dan Sheeran



Demographics Map



POPULATION	1 MILE	3 MILES	5 MILES
Total Population	17,967	90,232	267,721
Average Age	37.3	36.8	34.8
Average Age (Male)	37.7	36.7	34.2
Average Age (Female)	36.5	37.0	35.8
HOUSEHOLDS & INCOME	1 MILE	3 MILES	5 MILES
Total Households	9,353	47,892	124,340
# of Persons per HH	1.9	1.9	2.2
Average HH Income	\$52,947	\$58,918	\$60,179
Average House Value	\$139,340	\$180,047	\$162,920

^{*} Demographic data derived from 2020 ACS - US Census

