

SPACE DESCRIPTIONS

Space Size: 15,000sf Ceiling Height: 14' approx

Bathroom(M&W): 1 Loading Dock: 1

Drive In: Can be built

HVAC Yes
Sprinklers: Yes
Parking: Ample
Lighting: New LED

RENT

Base Rent: \$15.95 psf

Tax & Insurance: \$2.70 psf/approx

Utility: Pay by tenant

Snow Removal:
Escalation:
Security Deposit:
Term:
Negotiable
Possession:
Seasonal
4% per year
3 months
Negotiable
Immediately

REQUIREMENTS FOR APPROVAL

Recent 2 Years Business Tax Returns Financial Statement from CPS Bank Balance Sheet-Current 6 months










ENTER from Broad Ave

EXIT to Broad Ave



















Dennis Shim (917)662.8498/ crbyds@gmail.com