

6121-6161 Atlantic Blvd Maywood, CA, 90270

Property Details

• Lease Rate: \$27.00/SF Annual, NNN

• Lot Size: 2.87 acres

• Parking: ±211 parking stalls

Property Highlights

- Former 99 Cent Only with dedicated parking and excellent frontage along Atlantic Blvd.
- Located at a busy signalized intersection (Atlantic Blvd & Randolph St) with approximately 38,000 cars per day traffic.
- Strong Demographics: Over 280,000 people within 3-miles with an average household income of \$77,251
- Prominent signage tower available
- Adjacent to strong performing dd's Discounts

Copyright © 2024 Colliers International. Information herein has been obtained from sources deemed reliable, however its accuracy cannot be guaranteed. The user is required to conduct their own due diligence and verification.

Contact us:

James Rodriguez

Sr. Vice President

+1 626 222 5888 +1 213 532 3284

james.rodriguez@colliers.com

Michael Bohorquez

Vice President +1 213 532 3220

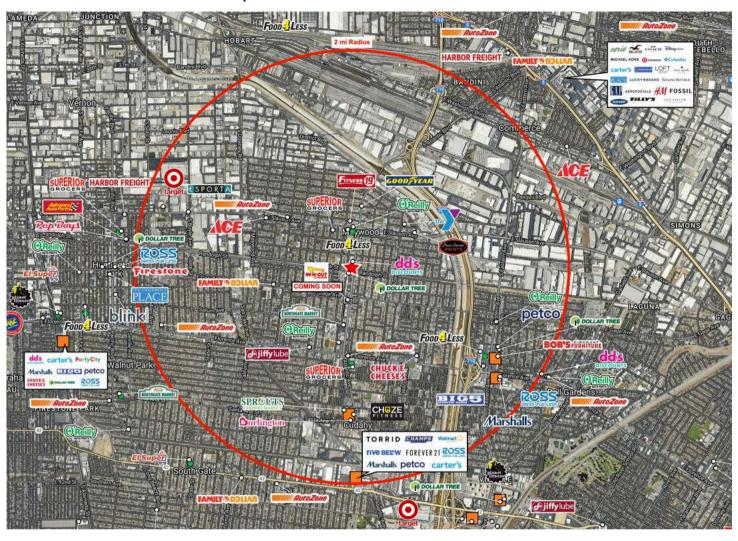
michael.bohorquez@colliers.com

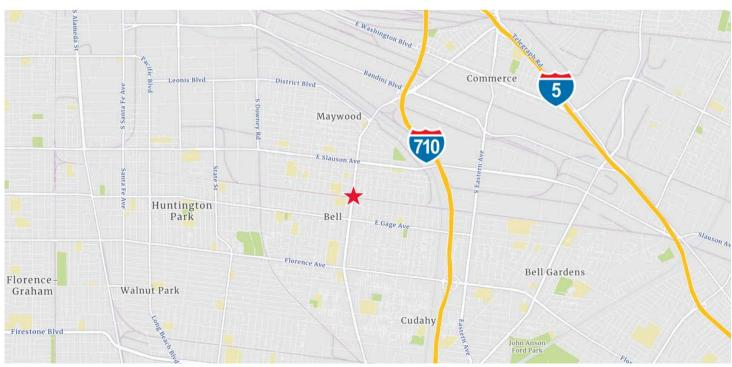


Colliers International 865 S. Figueroa St., Suite 3500


Los Angeles, CA 90017

Location Maps





Aerials





Demographics

| | 1 mile radius | 3 mile radius | 5 mile radius |
|-------------------------------------------------------|---------------|---------------|---------------|
| Current Year Summary | | | |
| Total Population | 56,466 | 280,350 | 885,020 |
| Total Households | 15,671 | 76,556 | 240,181 |
| Total Family Households | 12,703 | 62,467 | 191,730 |
| Average Household Size | 3.59 | 3.64 | 3.64 |
| Median Age | 33.8 | 34.1 | 34.1 |
| Population Age 25+ | 35,937 | 180,346 | 569,343 |
| 2010-2020 Total Population: Annual Growth Rate (CAGR) | -0.59% | -0.49% | -0.20% |
| 2020-2023 Total Population: Annual Growth Rate (CAGR) | -1.11% | -0.98% | -0.84% |
| Five Year Projected Trends: Annual Rate (CAGR) | | | |
| Population | -0.73% | -0.61% | -0.49% |
| Households | -0.09% | 0.03% | 0.16% |
| Families | -0.06% | 0.05% | 0.13% |
| Median Household Income | 3.62% | 3.54% | 3.94% |
| Current Year Population by Sex | | 100000 | |
| Male Population | 28,371 | 140,558 | 441,687 |
| % Male | 50.2% | 50.1% | 49.9% |
| Female Population | 28,095 | 139,792 | 443,333 |
| % Female | 49.8% | 49.9% | 50.1% |
| Current Year Race and Ethnicity | | | |
| Total | 56,466 | 280,350 | 885,020 |
| White Alone | 15.6% | 14.7% | 14.4% |
| Black Alone | 0.5% | 0.8% | 4.5% |
| American Indian Alone | 2.8% | 3.0% | 2.9% |
| Asian Alone | 0.7% | 0.7% | 2.2% |
| Pacific Islander Alone | 0.1% | 0.1% | 0.1% |
| Some Other Race Alone | 59.0% | 60.1% | 56.9% |
| Two or More Races | 21.4% | 20.6% | 19.0% |
| Hispanic Origin | 95.5% | 96.2% | 89.7% |
| Diversity Index | 61.7 | 60.5 | 68.8 |
| Current Year Educational Attainment | | | |
| Total | 35,937 | 180,347 | 569,343 |
| Less than 9th Grade | 28.0% | 27.7% | 25.1% |
| 9th - 12th Grade, No Diploma | 14.7% | 14.5% | 14.0% |
| High School Graduate | 29.0% | 27.0% | 25.0% |
| GED/Alternative Credential | 1.8% | 2.1% | 2.5% |
| Some College, No Degree | 13.0% | 13.7% | 14.7% |
| Associate Degree | 4.1% | 5.0% | 5.4% |
| Bachelor's Degree | 7.6% | 8.0% | 9.9% |
| Graduate/Professional Degree | 1.7% | 1.9% | 3.3% |
| Current Year Income and Households Summary | 1.7 78 | 1.570 | 3.370 |
| Median Household Income | \$59,027 | \$58,798 | \$62,821 |
| Average Household Income | \$77,404 | \$77,251 | \$84,250 |
| Per Capita Income | \$77,404 | \$21,094 | \$22,978 |
| Current Year Summary Business Data | \$21,403 | \$Z1,U34 | \$22,970 |
| Total Businesses | 1,244 | 10,723 | 29,033 |
| | | | |
| Total Daytime Population | 41,121 | 279,325 | 802,883 |
| Daytime Population: Workers | 9,593 | 121,076 | 297,499 |
| Daytime Population: Residents | 31,528 | 158,249 | 505,384 |

Contact

James Rodriguez Sr. Vice President +1 626 222 5888 +1 213 532 3284

james.rodriguez@colliers.com

Michael Bohorquez
Vice President
+1 213 532 3220
michael.bohorquez@colliers.com

This document has been prepared by Colliers International for advertising and general information only. Colliers International makes no guarantees, representations or warranties of any kind, expressed or implied, regarding the information including, but not limited to, warranties of content, accuracy and reliability. Any interested party should undertake their own inquiries as to the accuracy of the information. Colliers International excludes unequivocally all inferred or implied terms, conditions and warranties arising out of this document and excludes all liability for loss and damages arising there from. This publication is the copyrighted property of Colliers International and/or its licensor(s). © 2024. All rights reserved.