

Medley Palms Industrial Park

10302 NW South River Dr, Unit #11, Medley FL 33178

Medley Palms is located on the corner of NW 89th Avenue and NW South River Drive. This park offers great proximity to all major thoroughfares. The Dolphin Expressway, Palmetto Expressway, Florida Turnpike, Interstates 75 and 95.

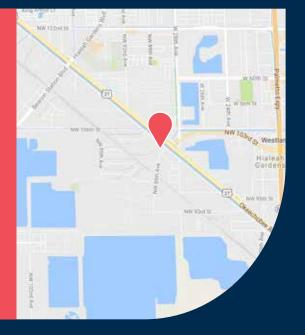
Institutionally owned and managed


5 miles from Miami International Airport

14 miles from the Port of Miami

4 miles from the Florida's Turnpike

1 mile from the Palmetto Expressway





110,554 SF TOTAL BUILDING AREA

3,182 SF AVAILABLE SPACE

10% Build-out OFFICE AREA

1.0/1,000 SF PARKING RATIO

18' CLEAR HEIGHT

City Water & Sewer

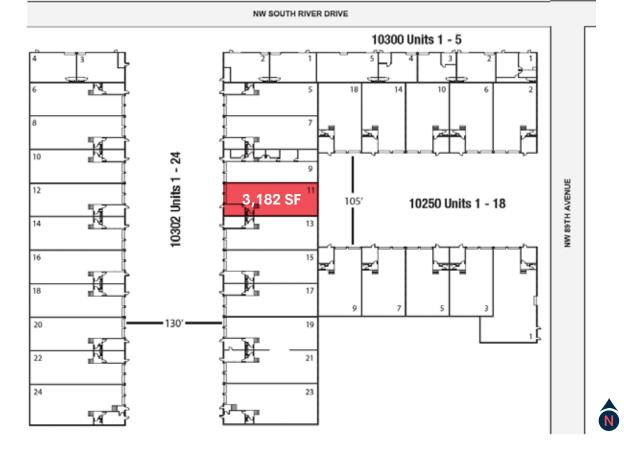
\$20.00 PSF gross ASKING RATE



Brookfield Properties







Contacts



Audley Bosch D 305 960 8404 audley.bosch@am.jll.com Matt Maciag D 305 960 8409 matt.maciag@am.jll.com **Juan Mazuera** D 305 960 8445 juan.mazuera@am.jll.com