
### **COMMERCIAL FOR SALE & LEASE**

## PITTSBURGH WEST END WAREHOUSE / OFFICE

1900 LOWE STREET, PITTSBURGH, PA 15220





#### **KW COMMERCIAL**

1500 Oxford Dr Suite 110 Bethel Park, PA 15102



Each Office Independently Owned and Operated

PRESENTED BY:

#### **BRIAN GRUBBS**

Associate | Pittsburgh 0: (412) 854-4000 C: (412) 854-4000 briangrubbs@kwcommercial.com

We obtained the information above from sources we believe to be reliable. However, we have not verified its accuracy and make no guarantee, warranty or representation about it. It is submitted subject to the possibility of errors, omissions, change of price, rental or other conditions, prior sale, lease or financing, or withdrawal without notice. We include projections, opinions, assumptions or estimates for example only, and they may not represent current or future performance of the property. You and your tax and legal advisors should conduct your own investigation of the property and transaction.

### DISCLAIMER

### 1900 LOWE STREET



All materials and information received or derived from KW Commercial its directors, officers, agents, advisors, affiliates and/or any third party sources are provided without representation or warranty as to completeness, veracity, or accuracy, condition of the property, compliance or lack of compliance with applicable governmental requirements, developability or suitability, financial performance of the property, projected financial performance of the property for any party's intended use or any and all other matters.

Neither KW Commercial its directors, officers, agents, advisors, or affiliates makes any representation or warranty, express or implied, as to accuracy or completeness of the any materials or information provided, derived, or received. Materials and information from any source, whether written or verbal, that may be furnished for review are not a substitute for a party's active conduct of its own due diligence to determine these and other matters of significance to such party. KW Commercial will not investigate or verify any such matters or conduct due diligence for a party unless otherwise agreed in writing.

#### EACH PARTY SHALL CONDUCT ITS OWN INDEPENDENT INVESTIGATION AND DUE DILIGENCE.

Any party contemplating or under contract or in escrow for a transaction is urged to verify all information and to conduct their own inspections and investigations including through appropriate third-party independent professionals selected by such party. All financial data should be verified by the party including by obtaining and reading applicable documents and reports and consulting appropriate independent professionals. KW Commercial makes no warranties and/or representations regarding the veracity, completeness, or relevance of any financial data or assumptions. KW Commercial does not serve as a financial advisor to any party regarding any proposed transaction.

All data and assumptions regarding financial performance, including that used for financial modeling purposes, may differ from actual data or performance. Any estimates of market rents and/or projected rents that may be provided to a party do not necessarily mean that rents can be established at or increased to that level. Parties must evaluate any applicable contractual and governmental limitations as well as market conditions, vacancy factors and other issues in order to determine rents from or for the property. Legal questions should be discussed by the party with an attorney. Tax questions should be discussed by the party with a title officer or attorney. Questions regarding the condition of the property and whether the property complies with applicable governmental requirements should be discussed by the party with appropriate engineers, architects, contractors, other consultants, and governmental agencies. All properties and services are marketed by KW Commercial in compliance with all applicable fair housing and equal opportunity laws.

### **KW COMMERCIAL**

1500 Oxford Dr Suite 110 Bethel Park, PA 15102



Each Office Independently Owned and Operated

PRESENTED BY:

#### **BRIAN GRUBBS**

Associate | Pittsburgh 0: (412) 854-4000 C: (412) 854-4000 briangrubbs@kwcommercial.com

The calculations and data presented are deemed to be accurate, but not guaranteed. They are intended for the purpose of illustrative projections and analysis. The information provided isnot intended to replace or serve as substitute for any legal, accounting, investment, real estate, tax or other professional advice, consultation or service. The user of this software shouldconsult with a professional in the respective legal, accounting, tax or other professional area before making any decisions.

## **EXECUTIVE SUMMARY**

### 1900 LOWE STREET





#### **OFFERING SUMMARY**

PRICE:	\$1,700,000
BUILDING SF:	50,000 +/-
PRICE / SF:	\$34.00 SF
LEASE RATE:	\$8.00 SF
LEASE TERM:	Negotiable
LOT SIZE:	1.18 Acres
CLEAR HEIGHT:	10.9' - 12'
DOCK DOORS:	1
POWER:	3-Phase

### Description

50,000 SF +/- Building with an additional 10k Basement. Owner would consider selling at \$1.7

Available for Lease

9,500 SF +/- First Floor Office/Warehouse.

20,000 SF +/- Second Floor Warehouse

10,000 SF +/- Third Floor Warehouse

20,000 SF +/- Basement Warehouse


3-Phase Power, Freight Elevator, Dock, Ample parking for 25 plus vehicles

Ceiling Heights 10'9 - 12'

Sprinklered

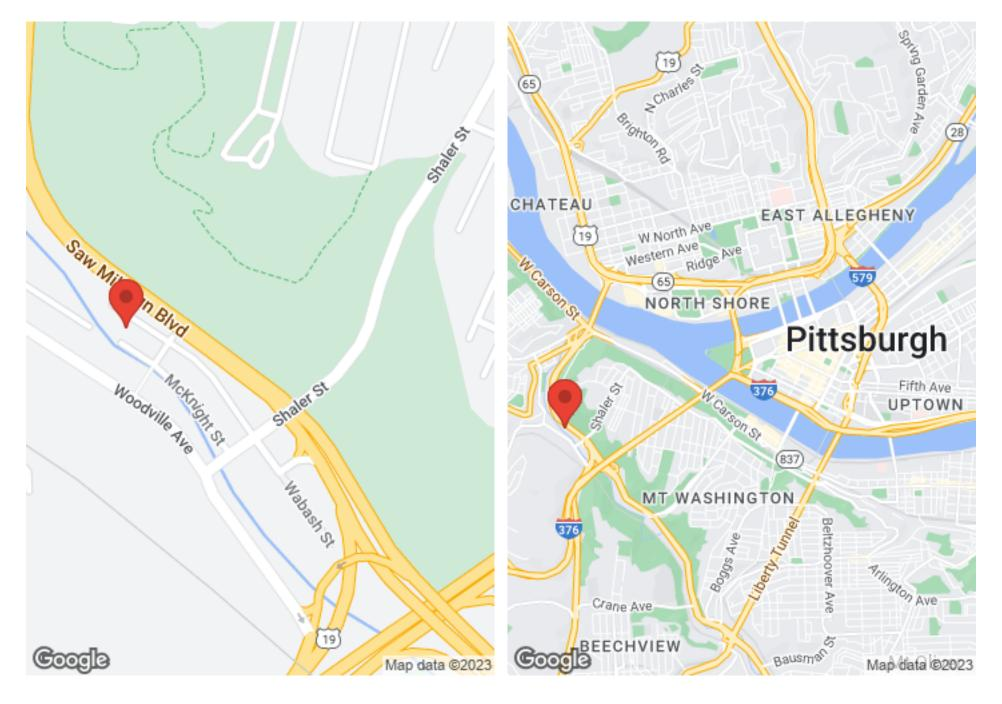
# PROPERTY PHOTOS






## **LOCATION MAPS**





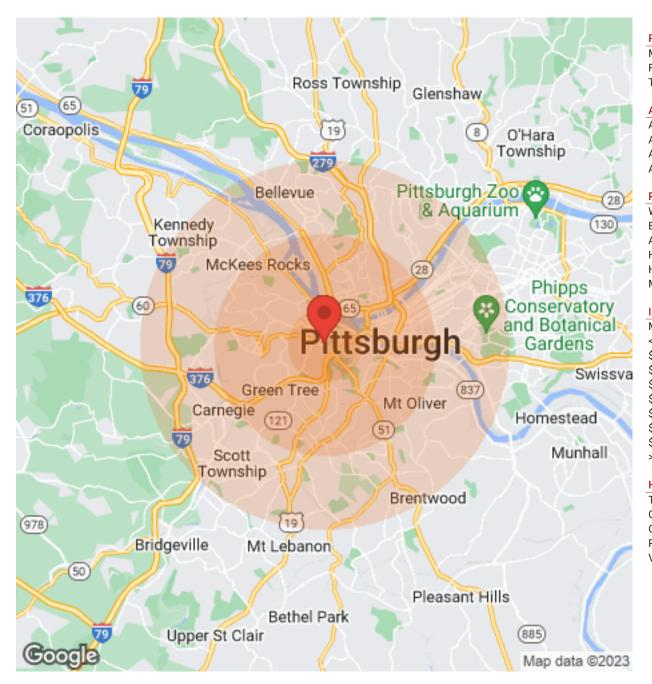
## **AERIAL MAP**





### **DEMOGRAPHICS**





Population	1 Mile	3 Miles	5 Miles
Male	3,779	65,178	163,207
Female	4,045	64,844	171,151
Total Population	7,824	130,022	334,358
Age	1 Mile	3 Miles	5 Miles
Ages 0-14	895	18,895	46,240
Ages 15-24	606	13,777	35,284
Ages 55-64	1,159	17,593	43,613
Ages 65+	1,616	24,634	64,089
Race	1 Mile	3 Miles	5 Miles
White	7,171	93,216	269,307
Black	543	30,959	49,761
Am In/AK Nat	N/A	18	47
Hawaiian	N/A	6	16
Hispanic	17	1,714	3,584
Multi-Racial	124	5,906	12,312
Income	1 Mile	3 Miles	5 Miles
Median	\$42,828	\$37,529	\$38,938
< \$15,000	608	12,138	28,666
\$15,000-\$24,999	462	8,080	20,755
\$25,000-\$24,999 \$25,000-\$34,999	380	6,638	18,324
\$25,000-\$34,999 \$35,000-\$49,999	465	8,200	21,681
\$50,000-\$49,999 \$50,000-\$74,999	800	9,700	25,546
	375	•	
\$75,000-\$99,999		5,328	14,463
\$10,0000-\$149,999	439	4,420	12,137
\$150,000-\$199,999	116	1,079	3,405
> \$200,000	200	1,169	3,752
Housing	1 Mile	3 Miles	5 Miles
Total Units	4,790	69,417	173,258
Occupied	4,198	59,434	153,241
Owner Occupied	2,648	30,295	82,742
Renter Occupied	1,550	29,139	70,499
Vacant	592	9,983	20,017