1000 FINANCIAL PARK FRANKLIN, MA

FOR LEASE

±285,000 SF Class A Industrial Development Opportunity

JLL BERKELEY

BUILDING SPECIFICATIONS

PROJECT SCHEDULE

Building Size	Building 1: ±220,000 SF Building 2: ±65,000 SF
Building Dimensions	Building 1: 310'x752' Building 2: 150'x460'
Loading	Building 1: 33 loading docks Building 2: 18 loading docks
Dock Equipment	35K lb. capacity mechanical dock levelers with dock seals
Clear Height	36'
Column Spacing	50'x50'
Truck Apron Depth	60' concrete
Car Parking	237 auto spaces
Trailer Parking	22 trailer spaces
Lighting	LED sensors, 25' candles
Power	2,000 amps; 277/480 volts, per building
Fire Protection	ESFR
Construction Type	Concrete tilt walls
Roof Type	White TPO membrane
Floor Slab	6" thick floor slab
Zoning	Industrial
Utilities	- Electricity: National Grid - Gas: Eversource - Water & Sewer: Town of Franklin





Steel Erection May - June 2025

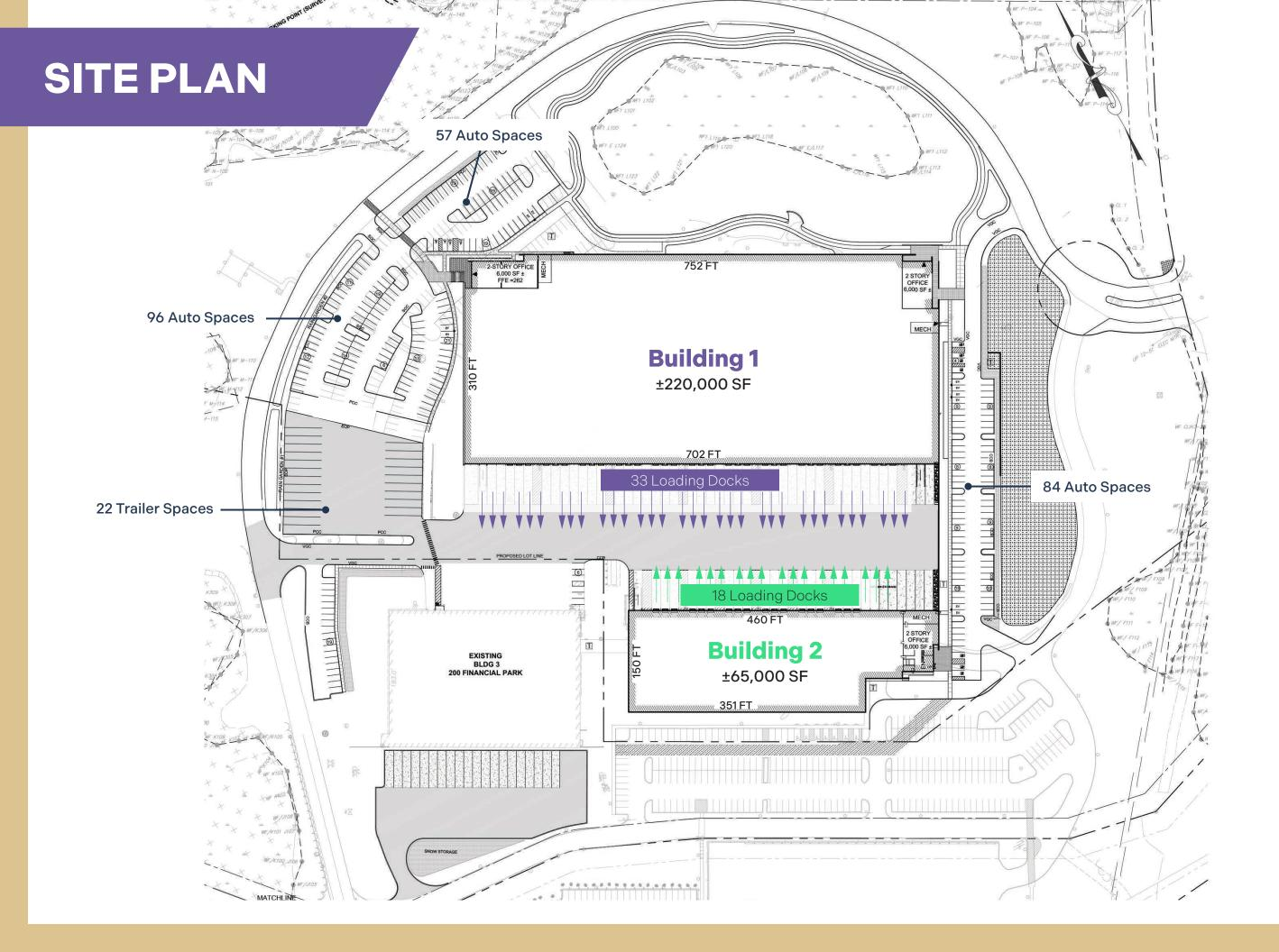


Ready for Fixturing October 2025



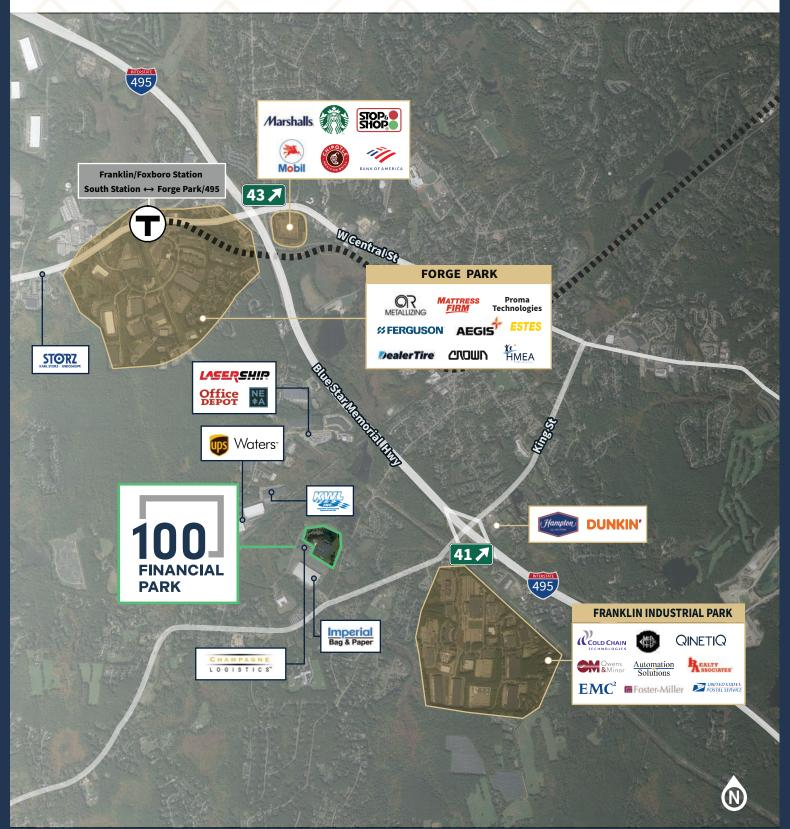


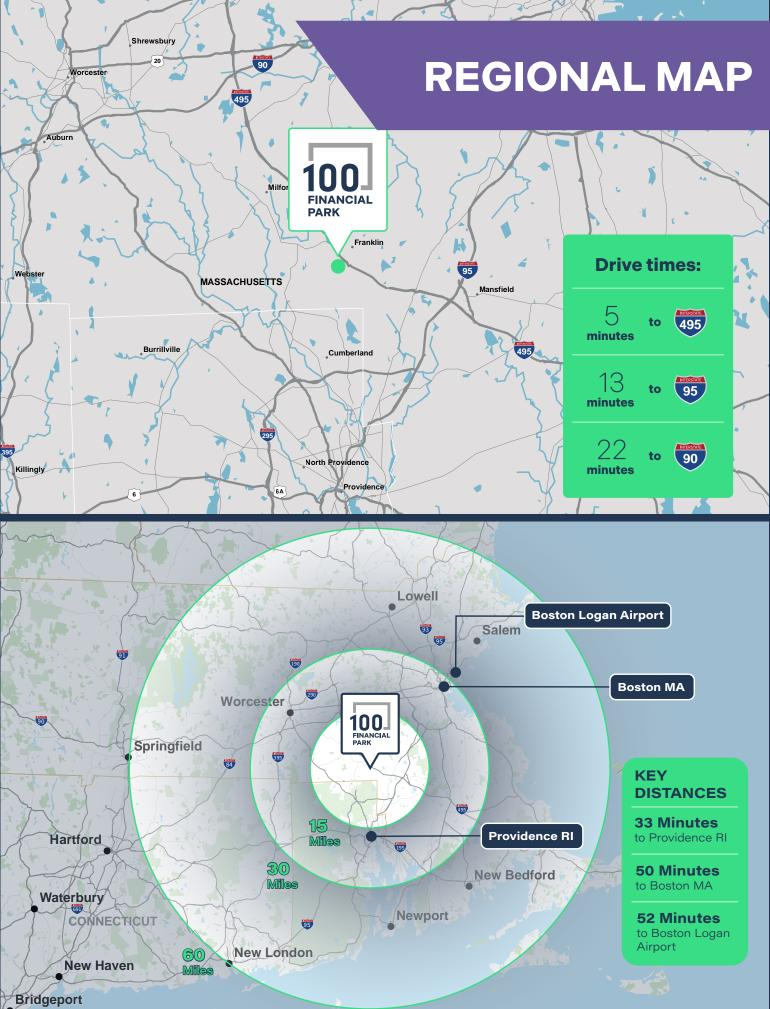




LOCATION AND ACCESS

Amenity-Rich Submarket







FOR MORE INFORMATION, CONTACT:

Rachel Marks Rachel.Marks@jll.com +1 508 259 2440 Michael Ciummei Michael.Ciummei@jll.cor +1978 6217241

Chelsea Andre Chelsea.Andre@jll.com +1 508 951 7817 Dane Caracino Dane.Caracino@jll.com +1 617 640 0316 **Joe Fabiano** Joe.Fabiano@jll.com +17818447893

