

Building 1

868,293 SF Graded & expandable to 1.5MSF

3 Miles from Hyundai Metaplant in Savannah, GA. 116 exit 143 at GA 280 in Bryan County & 25 miles from GPA Container gate in Garden City



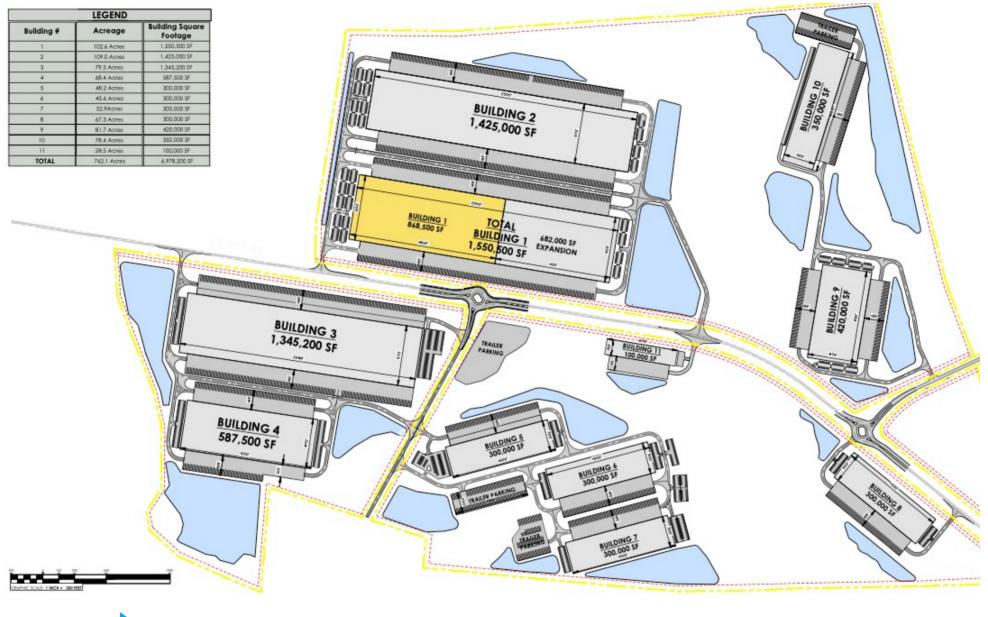
Marketing Partner







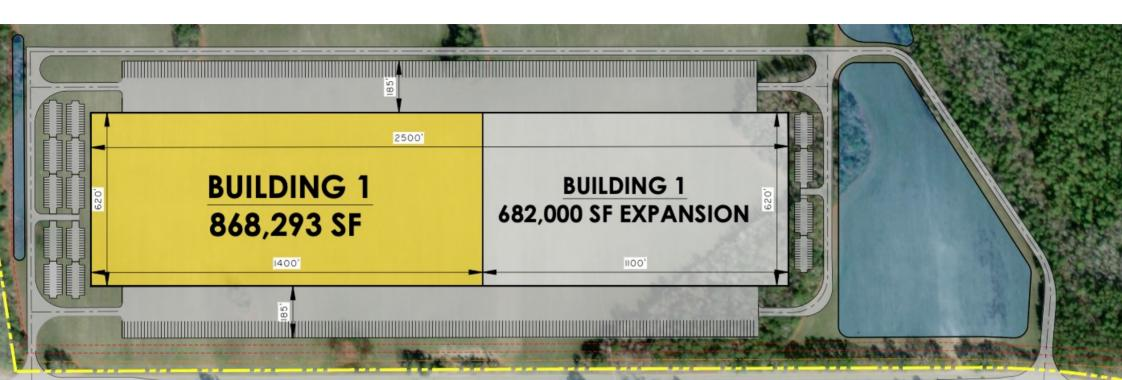
Building 1 Site





MASTERPLAN

For More Information : www.seaport16.com | 404-879-2100



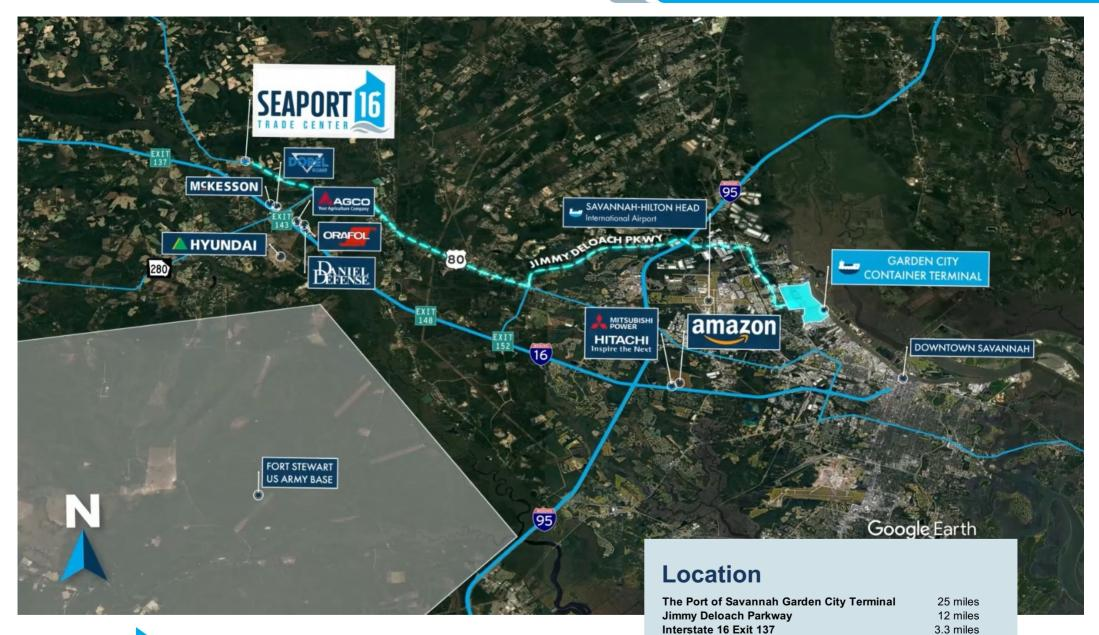
Utilities & Expenses

119 acre site graded with detention, Zoned HI Taxes, Ins CAM \$1.25 est. Fully assessed 2025. Water/Sewer: 24" main/ 8" Sewer. Georgia Power served. 300MGW sub 3.3 miles. Dual feed possible. Claxton Gas/Atlanta Gas: 8".



Building Specifications

Building Size Clear Height Building Depth Configuration Sprinkler Auto Parking Trailer Parking Truck Court Depth Spec Office Spec Dock Equipment 868,293 SF expandable to 1,600,000 SF 40 foot clear 620 feet Cross-dock ESFR 100 spaces (expandable) 215 spaces (expandable) 185 feet 3000 feet Twenty (20) 40k LB pit levelers



Interstate 16 Exit 143

Hyundai Electric Vehicle & Battery Plant

4.7 miles

3.5 miles

