







### JASON FESSINGER

602.368.1090 jfessinger@w-retail.com

### JARED CAUFFIELD

602.595.3254 jcauffield@w-retail.com

#### **JULIE GREEN**

602.710.1786 jgreen@w-retail.com

#### **WESTERN RETAIL ADVISORS**

2555 E Camelback Rd, Suite 200 Phoenix, AZ 85016 602.778.3747 | w-retail.com

1705 East Broadway Road Tempe, AZ 85282





#### LOCATION DESCRIPTION

Located in the vibrant city of Tempe, AZ, this 4,976 SF Fully Fixturized Restaurant is surrounded by a lively mix of retail and dining destinations. The area is renowned for its dynamic atmosphere, including iconic landmarks like Arizona State University, Sun Devil Stadium, and the Tempe Beach Park nearby. The location offers a compelling blend of diverse demographics and consistent visitor traffic. The area's strong market presence and prime positioning present an exceptional opportunity for retail businesses seeking to capture the attention of both locals and tourists alike.

#### **PROPERTY HIGHLIGHTS**

- 4,976 SF freestanding building
- Fully built out as full service restaurant
- Frontage on Broadway (~30K ADV)
- Ample parking for employees and customers
- Owner-user opportunity
- FF&E included in sale

#### **AREA COTENANTS**





















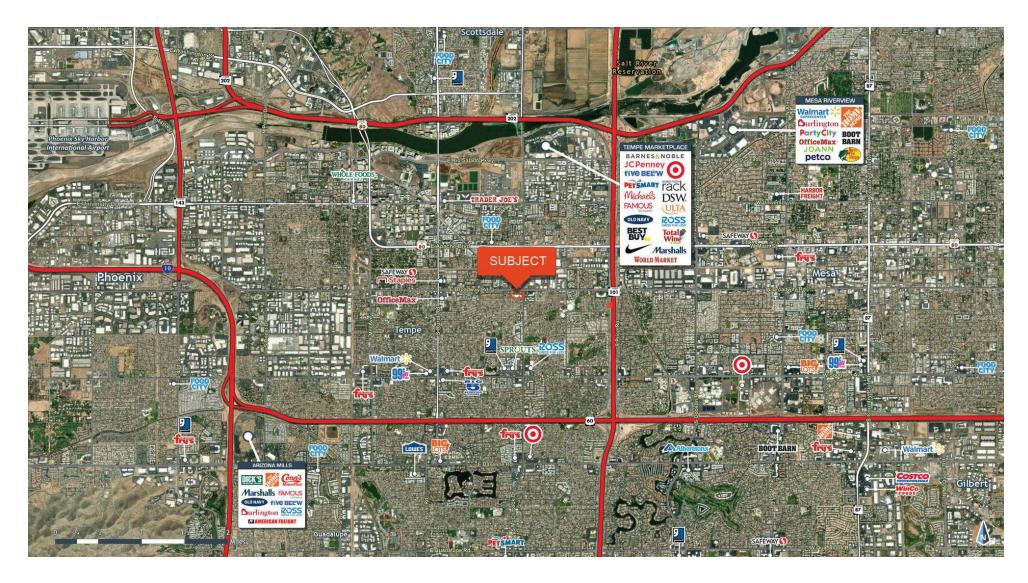






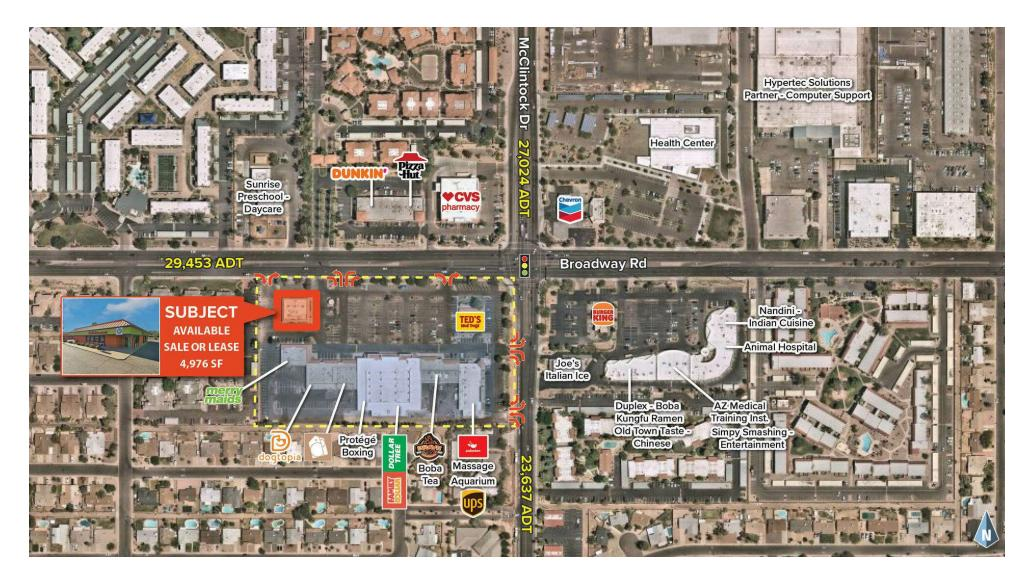


1705 East Broadway Road Tempe, AZ 85282





1705 East Broadway Road Tempe, AZ 85282





1705 East Broadway Road Tempe, AZ 85282





1705 East Broadway Road Tempe, AZ 85282

#### **LEASE INFORMATION**

Lease Type: NNN	Lease Term:	Negotiable
Total Space: 4,976 SF	Lease Rate:	CALL FOR PRICING

#### **AVAILABLE SPACES**

SPACE	TENANT	SIZE	TYPE	RATE	DESCRIPTION
FULLY FIXTURIZED RESTAURANT BLDG	Available	4,976 SF	NNN	CALL FOR PRICING	-



1705 East Broadway Road Tempe, AZ 85282

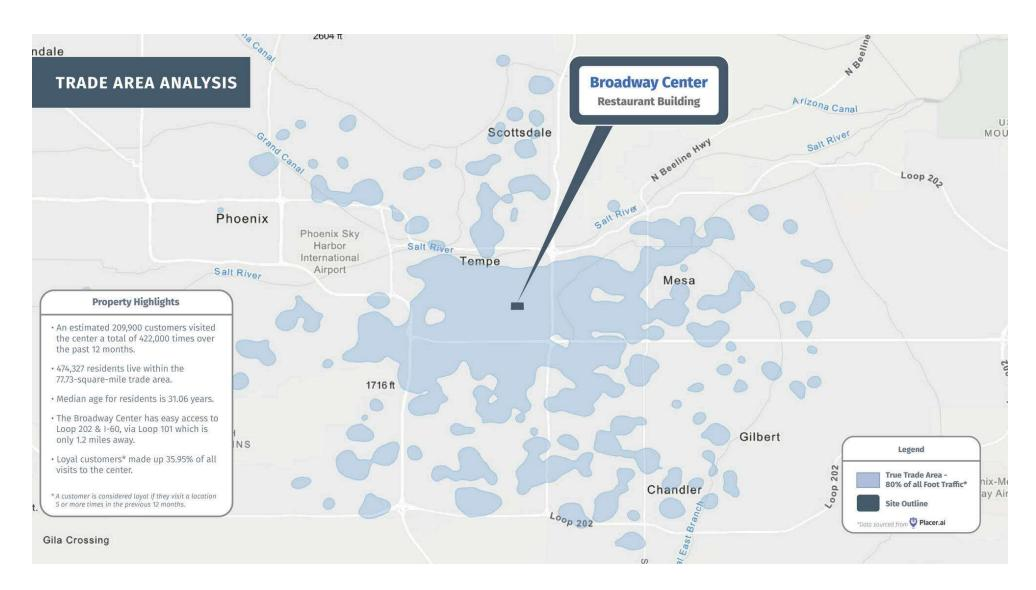








1705 East Broadway Road Tempe, AZ 85282





1705 East Broadway Road Tempe, AZ 85282

222	POPULA	TION		HOUSEHOLD INCOME					DAYTIME WORKFORCE			
	1 MILE	3 MILES	5 MILES	-0	1 MILE	3 MILES	5 MILES		1 MILE	3 MILES	5 MILES	
Area Total	27,059	162,170	360,726	Median	\$51,033	\$58,552	\$62,853	Total Businesses	887	6,794	15,462	
Median Age	28.2	29.3	32.2	Average	\$70,117	\$80,718	\$88,423	Employees	8,331	97,826	261,083	
								Daytime Population	22,667	171,260	449,693	
EDUCATION		<u>_</u>	EMPLOYMENT			HOUSEHOLD STATISTICS						
	1 MILE	3 MILES	5 MILES		1 MILE	3 MILES	5 MILES		1 MILE	3 MILES	5 MILES	
Percentage with Degrees	28.0%	26.1%	24.9%	White Collar Occupation	74.3%	68.4%	66.7%	Households	13,670	74,569	163,846	
				Services	13.4%	16.9%	17.1%	Median Home Value	\$372,500	\$347,724	\$349,460	
				Blue Collar	12.3%	14.7%	16.2%					

<sup>\* 2023</sup> Demographic data derived from ESRI

