



# 11100 HAMPSHIRE AVE S

BLOOMINGTON, MN




30,000 SF OWNER/USER OPPORTUNITY WITH EXISTING INCOME

# PROPERTY INFORMATION

County Hennepin  Property Type Industrial  Occupancy 41%  Rentable Square Feet 51,242*  Building Footprint 46,435 RSF* Office Finish 11,158 RSF Total (21.75%)* 1st Floor - 6,301 RSF 2nd Floor - 4,857 RSF  Warehouse Finish 40,134 RSF (78.24%)  Car Parking Spaces 77  Site Acres 4.06  Year Built 1980  Exterior Precast concrete  Roof 2006  Lighting T8  Clear Height 19'  HVAC A/C in offices, make-up air and gas fired heaters in the warehouse  Sprinkler 100% Sprinklered  Loading 6 docks, 5 drive-ins  Power		11100 HAMPSHIRE AVE S
Property Type Industrial  Occupancy 41%  Rentable Square Feet 51,242*  Building Footprint 46,435 RSF* Office Finish 11,158 RSF Total (21,75%)* 15t Floor - 6,301 RSF 2nd Floor - 4,857 RSF  Warehouse Finish 40,134 RSF (78,24%)  Car Parking Spaces 77  Site Acres 4,06  Year Built 1980  Exterior Precast concrete  Roof 2006  Lighting T8  Clear Height 19'  HVAC A/C in offices, make-up air and gas fired heaters in the warehouse  Sprinkler 100% Sprinklered  Loading 6 docks, 5 drive-ins  Power  1600 amps	Address	11100 Hampshire Ave S Bloomington, MN 55438
A 1%  Rentable Square Feet  51,242*  Building Footprint  46,435 RSF*  Office Finish  11,158 RSF Total (21,75%)* 1st Floor - 6,301 RSF 2nd Floor - 4,857 RSF  Warehouse Finish  40,134 RSF (78,24%)  Car Parking Spaces  77  Site Acres  4.06  Year Built  1980  Exterior  Precast concrete  Roof  2006  Lighting  T8  Clear Height  19'  HVAC  A/C in offices, make-up air and gas fired heaters in the warehouse  Sprinkler  Loading  6 docks, 5 drive-ins  Power  1600 amps	County	Hennepin
Building Footprint  46,435 RSF*  Office Finish  11,158 RSF Total (21,75%)* 1st Floor - 6,301 RSF 2nd Floor - 4,857 RSF  Warehouse Finish  40,134 RSF (78.24%)  Car Parking Spaces  77  Site Acres  4.06  Year Built  1980  Exterior  Precast concrete  Roof  2006  Lighting  T8  Clear Height  19'  HVAC  A/C in offices, make-up air and gas fired heaters in the warehouse  Sprinkler  Loading  6 docks, 5 drive-ins  Power  1600 amps	Property Type	Industrial
Building Footprint  46,435 RSF*  Office Finish  11,158 RSF Total (21.75%)* 1st Floor - 6,301 RSF 2nd Floor - 4,857 RSF  Warehouse Finish  40,134 RSF (78.24%)  Car Parking Spaces  77  Site Acres  4.06  Year Built 1980  Exterior Precast concrete  Roof 2006  Lighting T8  Clear Height 19'  HVAC A/C in offices, make-up air and gas fired heaters in the warehouse  Sprinkler Loading 6 docks, 5 drive-ins  Power  1600 amps	Occupancy	41%
11,158 RSF Total (21.75%)* 1st Floor - 6,301 RSF 2nd Floor - 4,857 RSF  Warehouse Finish 40,134 RSF (78.24%)  Car Parking Spaces 77  Site Acres 4.06  Year Built 1980  Exterior Precast concrete  Roof 2006  Lighting T8  Clear Height 19'  HVAC A/C in offices, make-up air and gas fired heaters in the warehouse  Sprinkler 100% Sprinklered  Loading 6 docks, 5 drive-ins  Power  1600 amps	Rentable Square Feet	51,242*
1st Floor - 6,301 RSF 2nd Floor - 4,857 RSF Warehouse Finish 40,134 RSF (78.24%)  Car Parking Spaces 77  Site Acres 4.06  Year Built 1980  Exterior Precast concrete  Roof 2006  Lighting T8  Clear Height 19'  HVAC A/C in offices, make-up air and gas fired heaters in the warehouse  Sprinkler 100% Sprinklered  Loading 6 docks, 5 drive-ins  Power 1600 amps	Building Footprint	46,435 RSF*
Car Parking Spaces  5ite Acres  4.06  Year Built  1980  Exterior  Precast concrete  Roof  2006  Lighting  T8  Clear Height  19'  HVAC  A/C in offices, make-up air and gas fired heaters in the warehouse  Sprinkler  100% Sprinklered  Loading  6 docks, 5 drive-ins  Power  1600 amps	Office Finish	1st Floor - 6,301 RSF
Site Acres  4.06  Year Built  1980  Exterior  Precast concrete  Roof  2006  Lighting  T8  Clear Height  19'  HVAC  A/C in offices, make-up air and gas fired heaters in the warehouse  Sprinkler  100% Sprinklered  Loading  6 docks, 5 drive-ins  Power  1600 amps	Warehouse Finish	40,134 RSF (78.24%)
Year Built  Exterior  Precast concrete  Roof  2006  Lighting  T8  Clear Height  19'  HVAC  A/C in offices, make-up air and gas fired heaters in the warehouse  Sprinkler  100% Sprinklered  Loading  6 docks, 5 drive-ins  Power  1600 amps	Car Parking Spaces	77
Precast concrete  2006  Lighting T8  Clear Height 19'  HVAC A/C in offices, make-up air and gas fired heaters in the warehouse  Sprinkler 100% Sprinklered  Loading 6 docks, 5 drive-ins  Power 1600 amps	Site Acres	4.06
Roof Lighting T8 Clear Height 19' HVAC A/C in offices, make-up air and gas fired heaters in the warehouse Sprinkler 100% Sprinklered Loading 6 docks, 5 drive-ins Power 1600 amps	Year Built	1980
Lighting  Clear Height  19'  HVAC  A/C in offices, make-up air and gas fired heaters in the warehouse  Sprinkler  100% Sprinklered  Loading  6 docks, 5 drive-ins  Power  1600 amps	Exterior	Precast concrete
Clear Height  A/C in offices, make-up air and gas fired heaters in the warehouse  Sprinkler  100% Sprinklered  Coading  6 docks, 5 drive-ins  1600 amps	Roof	2006
A/C in offices, make-up air and gas fired heaters in the warehouse  100% Sprinklered  6 docks, 5 drive-ins  1600 amps	Lighting	T8
Sprinkler 100% Sprinklered  Loading 6 docks, 5 drive-ins  Power 1600 amps	Clear Height	19'
Loading 6 docks, 5 drive-ins  Power 1600 amps	HVAC	A/C in offices, make-up air and gas fired heaters in the warehouse
Power 1600 amps	Sprinkler	100% Sprinklered
	Loading	6 docks, 5 drive-ins
Zoning I-P: Heavy Industrial	Power	1600 amps
	Zoning	I-P: Heavy Industrial
Tax Parcel ID         05-115-21-21-0007	Tax Parcel ID	05-115-21-21-0007

<sup>\*</sup>Approximate square footage to be verified by buyer



### HIGHLY FUNCTIONAL INDUSTRIAL SPACE



MAKE-UP AIR




DRIVE-THRU BAY



TRENCH DRAINS + FLAMMABLE WASTE TRAPS  $\mathcal{V}$ 

1600 AMPS: HEAVY POWER

## I FLOOR PLAN



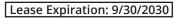
FLOOR PLAN NOT TO SCALE

## TENANT PROFILES



BRAUN SQUARE FOOTAGE BREAKDOWN*		
WAREHOUSE	20,075 SF	
1ST FLOOR OFFICE	269 SF	
TOTAL	20,344 SF	

<sup>\*</sup>Square footage to be verified by buyer




Braun Intertec is an employee-owned geotechnical engineering, environmental consulting, and testing firm which has grown to over 1,000 employee-owners and is based in Minnesota, North Dakota, Texas and beyond. Their vision is to be both the consultant of choice and employer of choice.

Visit www.braunintertec.com for more information.

## AVAILABLE FOR OWNER/USER OR TENANT

SQUARE FOOTAGE BREAKDOWN*		
WAREHOUSE	20,990 SF	
1ST FLOOR OFFICE	5,601 SF	
2ND FLOOR OFFICE	4,857 SF	
TOTAL	30,948 SF	

<sup>\*</sup>Square footage to be verified by buyer









### North Oaks Bear Lake (10) Shoreview DRIVE TIMES New Hope Robbinsdale Little Canada 65) St Anthony North S Plymouth Roseville Medicine Lake Lauderdale Golden Valley Minneapolis PAYNE - PHALEN St Louis Park St Paul **DOWNTOWN MINNEAPOLIS DRIVE TIME: 22 MINS** Minneapolis -Saint Paul Minnetonka DOWNTOWN ST. PAUL International Airport **DRIVE TIME: 34 MINS** Mendota Sunfish Lake NORMAMSP AIRPORT DRIVE TIME: 15 MINS DISTRICT Inver Grove Heights St Paul [52] Burnsville Apple Valley

# SITE PLAN



### THINKING BEYOND THE OBVIOUS



### **NATE ERICKSON**

Senior Vice President 612.359.1657 nate.erickson@transwestern.com

#### **ALEX BARON**

**Senior Vice President** 612.359.1658 alex.baron@transwestern.com

#### **BEN YOUDS**

Associate 612.359.1650 ben.youds@transwestern.com