BOSTON'S LIFE SCIENCE AND TECHNOLOGY URBAN CAMPUS.


EXCHANGESOUTHEND.COM











EXCHANGE SOUTH END

A GROUNDBREAKING OPPORTUNITY.

- **5.6 acre urban campus** in Boston's vibrant South End neighborhood
- 1.6M SF life science and technology campus part of existing South End Innovation Cluster
- Build to suit with large-scale growth potential
- 4 customizable buildings with large open floor plates
- Competitive rents with reduced operating costs and energy efficiency
- 1+ acre programmed destination park Albany Green
- 30,000 SF civic space for arts, culture & innovation use
- Located directly on I-93 and direct access to I-90
- Generous direct access below-grade parking
- **Branding opportunities** with direct frontage on I-93
- A LEED Silver sustainable ecodistrict

AN INSPIRED DESTINATION.



LOBBY DESIGNS AND MATERIALS INSPIRED BY IKEBANA, THE JAPANESE ART OF FLOWER ARRANGING THAT BALANCES NATURAL ELEMENTS (FIRE, WATER, EARTH, AIR)

BUILDING C

- ±**580,000** RSF
- ±20,000 27,000 GSF floorplates
- **100' 135'** width
- **23** floors
- **18'** ground floor height
- 14' 6" or 13' floor height

Outdoor terraces
Customizable labs

BUILDING B.

- ±**437,000** RSF
- ±26,000 43,000 GSF floorplates
- **145'** width
- 12 floors
- 18' ground floor height
- 14' 6" or 13' floor height

BUILDING

SPECIFICATIONS.



BUILDING D.

- ±381,725 RSF
- **±21,000 27,000** GSF floorplates
- 100' 130' width
- **15** floors
- **18'** ground floor height
- 14' 6" or 13' floor height

Column free floorplates
Flexible layout

BUILDING A.

- ±**240,000** RSF
- ±35,000 40,000 GSF floorplates
- **145' 150'** width
- 6 floors
- **18'** ground floor height
- 14' 6" floor height typical



LOVE WHERE YOU WORK.

- A magnet for the workforce
- On-campus restaurants & cafés
- Ground floor retail
- Seasonal events & activities food trucks, ice skating, concerts & more
- Outdoor workspace
- State-of-the-art fitness & day care
- Harbor Trail **bike & running paths**
- Dog friendly

LANDSCAPE DESIGN INSPIRED BY KINTSUGI, A
JAPANESE ART FORM WHICH JOINS TOGETHER
DISPARATE PIECES TO CREATE A BEAUTIFUL WHOLE





A TOP RANKED REGION TAPPING INTO GREATER BOSTON.

NUMBER ONE FOR BUILT-IN WORKFORCE

- 50+ Colleges & Universities
- Highly educated/qualified students
- Highest Millennial Population 35% of residents 20-34 years old

NUMBER ONE IN BIOTECH VENTURE CAPITAL

Vast array of investors willing to fund, build & scale Biotech Companies

NUMBER ONE "LIFE SCIENCE HUB"

- Highest NIH Funding for 24 years consecutively \$2.89 Billion for 5,367 awards in 2018
- Highest NIH funding per capita
- 90,500 life science workers across Greater Boston
- Close proximity of like-minded companies

BOSTON

Named Best City to Lead the Digital Economy – *US Chamber of Commerce*

MASSACHUSETTS

"Named Best State in America" – *US News + World Report*Ranked Most Innovative State – *Bloomberg*



THE SOUTH END

THE FOREFRONT OF INNOVATION.

RESEARCH AT BOSTON MEDICAL CENTER/BU MEDICAL


- Focus on care innovation, basic science, animal research & translational research
- \$320M in research funding annually across the campus
- 217 principal investigators, 557 projects underway
- 165,000 SF of research space
- Biosquare: state-of-the-art facilities including 192,000 SF National Emerging Infectious Disease Lab BSL4

LIFE SCIENCE/TECH HUB

- Robust network of academic / commercial alliances, collaborations & partnerships
- Cluster of incubators, startups & established companies

ONE OF THE MOST IMPRESSIVE TALENT POOLS IN THE CITY

- 61% of residents within a 15 minute walk have a Bachelor's degree or higher
- 10,000 tech, life science & healthcare workers within 30 minute walk
- More high-tech workers than Kendall Square or the Seaport
- Higher daytime worker population than Kendall Square and the Seaport



DIVERSITY OF THOUGHT

AN INTERSECTION OF PEOPLE & IDEAS.

- There is a 75% chance that any two people who meet in the South End will belong to different racial or ethnic groups
- Very high Diversity Index score of 74.9
- Diversity index projected to increase over the next 5 years
- More diverse than any other core Boston neighborhood

"THE SOUTH END IS A COMMUNITY WHERE A LOT OF DIFFERENT SOCIAL CLASSES & RACIAL & ETHNIC GROUPS ARE ALL LIVING, WORKING AND INTERACTING. THAT IS NOT TYPICAL IN LOTS OF OTHER PARTS OF BOSTON"

- Jamel Adkins-Sharif, Principal, Blackstone Elementary School

THE SOUTH END FAR OUTPACES OTHER LOCAL AND NATIONAL COMMUNITIES ON THE DIVERSITY INDEX





A VIBRANT NEIGHBORHOOD OFFERING UNIQUE CULTURAL EXPERIENCES.

- Named one of the World's 50 Coolest Neighborhoods
- Hundreds of art galleries & studios
- Home to **Boston Ballet** & **Huntington Theater Company's Calderwood Pavilion**
- Unique array of some of Boston's best restaurants & local retail shops
- Vibrant music scene

"I'D DEFINE CULTURE IN THE SOUTH END BY HOW MANY OPTIONS PEOPLE CAN TAKE ADVANTAGE OF. THERE'S SO MUCH TO OFFER FOR EVERYONE WHO LIVES HERE AND WORKS HERE" – Max Hodges, Executive Director, Boston Ballet

HOME TO THE SOWA MARKETS FEATURING HUNDREDS OF BOSTON'S BEST FARMERS, ARTISANS, MUSICIANS & MORE





SOUTH END RESIDENTIAL LANDSCAPE LIVE WHERE YOU WORK.

RECENT DEVELOPMENTS:

- Harrison Albany Block Project 650 units
- Ink Block 471 units
- 275 Albany 190 units
- Troy 378 units
- 345 Harrison **602 units**
- 125 East Dedham 650 units
- 30,000 residences within 1/2 mile of Exchange South End
- Residents can choose from classic brownstones and Victorians to contemporary high rises

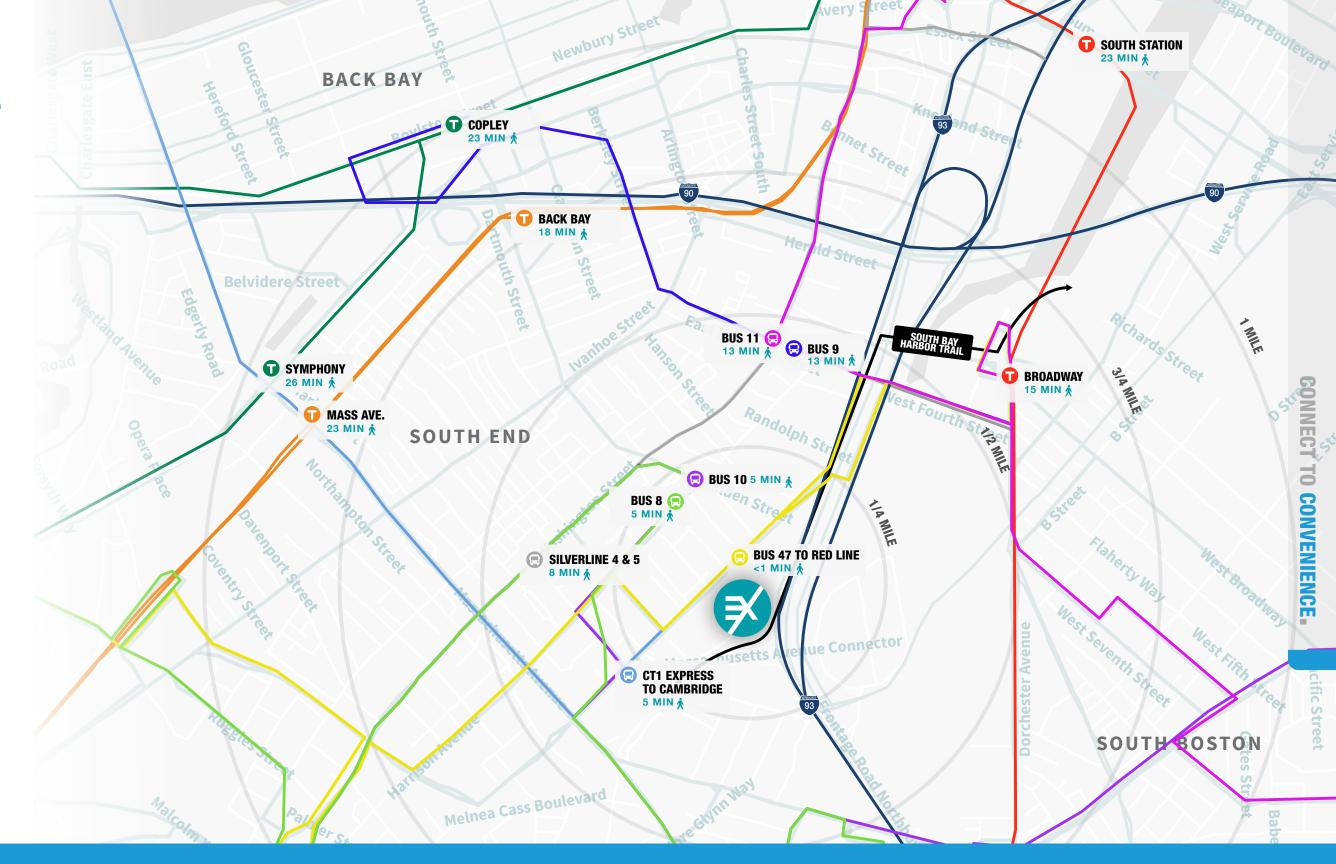


HIGHLY ACCESSIBLE

SOUTH END TRANSPORTATION HUB

- Multi-modal transportation
- Easy connection to **Commuter Rail**, **Red**, **Orange & Silver Lines**
 - Broadway Station
 - Back Bay Station
 - South Station
- On-site MBTA bus stops
- **Ridesharing** pickup points
- Generous direct access below-grade parking
- Located on I-93 with easy access to I-90
- South End Life Science Technology shuttle
- Car share & electric car charging stations
- South Bay Harbor Trail protected bike & running path through the property
- Secure bike racks & servicing station
- "Walker's Paradise" Walkscore.com

TRANSIT MAP.







FOR MORE INFORMATION, PLEASE CONTACT:

Matt Daniels +1 617 531 4220 Matt.Daniels@am.jll.com

Ben Coffin +1 617 316 6524 Ben.Coffin@am.jll.com Dan Cavanaugh +1 617 316 6490 Dan.Cavanaugh@am.jll.com **Ryan Enright** +1 617-531-4114 Ryan.Enright@am.jll.com

