

PROPERTY HIGHLIGHTS



Adjacent top DTLA Fashion District, Corner of San Pedro Ave & 16th St



16' Clear Height



Two (2) Ground Level Doors



Fire Sprinklers



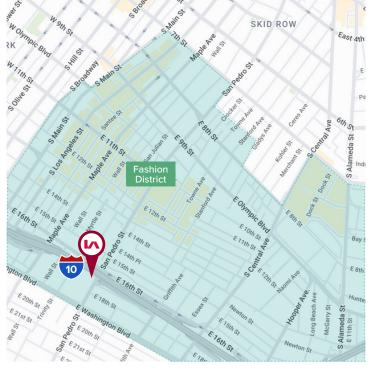
Gated & Fenced Parking Lot - ±15 Parking Stalls



Immediate Access to 10 Fwy, Near 5 and 110 Harbor Freeways

VACANT & READY TO MOVE IN

LEASE RATE: \$1.13 PSF/GROSS/MONTH LEASE TERM: 3-5 YEARS



Touring Instructions:

Email Agent at least 24 hours in advance.

EUNICE KWON

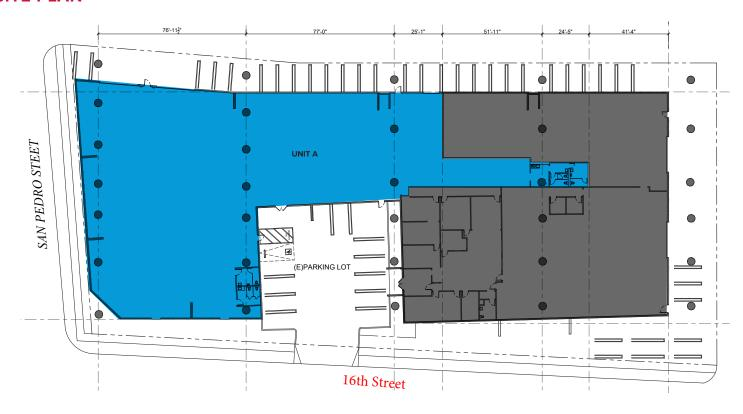
Vice President | LIC NO 02024804

ekwon@lee-associates.com | 213.700.6266




All information furnished regarding property for sale, rental or financing is from sources deemed reliable, but no warranty or representation is made to the accuracy thereof and same is submitted to errors, omissions, change of price, rental or other conditions prior to sale, lease or financing or withdrawal without notice. No liability of any kind is to be imposed on the broker herein.

FOR LEASE - 650 E 16th St, Unit A SITE PLAN



- PROPERTY SUMMARY	
PROPERTI SOMIMART	
UNIT FOR LEASE	Unit A
SPACE SF	17,440 SF
AVAILABILITY	Ready to Move In Vacant Now
LEASE TERM	3-5 Years
TOURING INSTRUCTIONS	Email Agent at Least 24 Hours in Advance









Vice President | LIC NO 02024804

ekwon@lee-associates.com | 213.700.6266

LEE & ASSOCIATES
COMMERCIAL REAL ESTATE SERVICES

All information furnished regarding property for sale, rental or financing is from sources deemed reliable, but no warranty or representation is made to the accuracy thereof and same is submitted to errors, omissions, change of price, rental or other conditions prior to sale, lease or financing or withdrawal without notice. No liability of any kind is to be imposed on the broker herein.