# SAN FRANCISCO & BRISBANE LAND/WAREHOUSE SPACES AVAILABLE FOR LEASE



### **Property Highlights**

Rare pieces of land and warehouses which are available to lease immediately

Easy access to Highway 101, SFO, San Francisco, and the Peninsula

Owner will prepare sites for new land use

No dirt, rock backfill or garbage; storage allowed

This information supplied herein is from sources we deem reliable. It is provided without any representation, warranty, or guarantee, expressed or implied as to its accuracy. Prospective Buyer or Tenantshould conduct an independent investigation and verification of all matters deemed to be material, including, but not limited to, statements of income and expenses. Consult your attorney, accountant, or other professional advisor.

#### MARK MELBYE

650.333.5174 mark.melbye@kidder.com

#### MAX MELBYE


650.644.6337 max.melbye@kidder.com LIC N° 02224951

KIDDER.COM



# 100 EXECUTIVE PARK BLVD

SAN FRANCISCO, CA



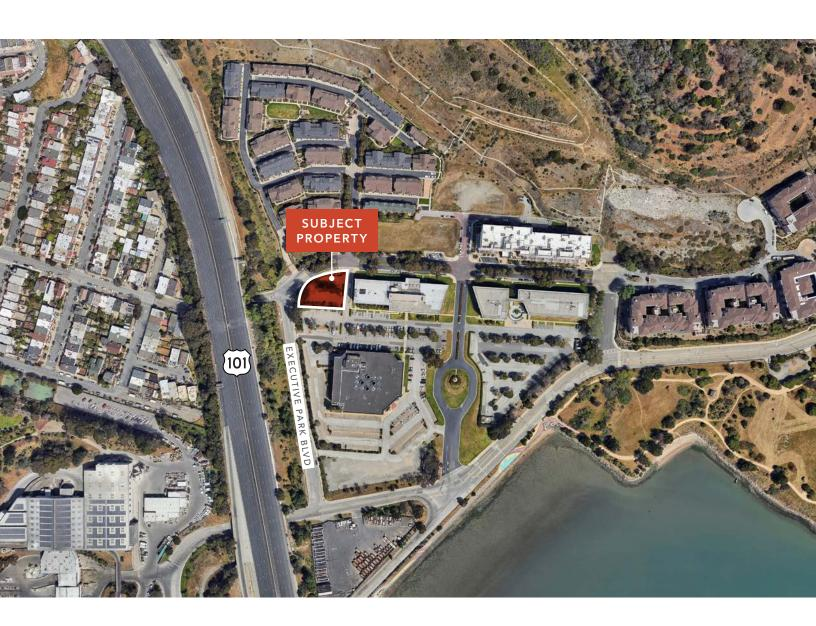
## Property Highlights

#### KIDDER.COM



# 150 EXECUTIVE PARK BLVD

SAN FRANCISCO, CA



## Property Highlights

Asking Price: \$0.70 Gross PSF Directly off Highway 101

 $\pm 8,000$  SF paved parking lot

#### KIDDER.COM



# 200 SUNNYDALE AVE

SAN FRANCISCO, CA



## Property Highlights

Asking Price: \$0.60 Gross PSF/Mo

±6 acres


Construction laydown yard, fleet parking and truck parking

#### KIDDER.COM



## **BEATTY AVE**

BRISBANE, CA



## Property Highlights

Asking Price: \$0.50 Gross PSF Industrial land

±3.25 acres (±141,570 SF) Directly off Highway 101

#### KIDDER.COM



# 601-B TUNNEL AVE

BRISBANE, CA



## Availability

Space #	Total SF	Lease Rate
A	±31,228 SF	\$0.50 Gross
В	±17,500 SF	\$0.50 Gross
С	±14,500 SF	\$0.50 Gross
D	±50,513 SF	\$0.50 Gross

Space #	Total SF	Lease Rate
Е	±50,513 SF	\$0.50 Gross
F	±28,356 SF	\$0.50 Gross
G	±130,680 SF	\$0.50 Gross

#### KIDDER.COM



# 601-B TUNNEL AVE

BRISBANE, CA



## See previous page for pricing

±3.70 acres

Great site for fleet parking, construction drop yard or equipment storage

±161,172 SF


#### KIDDER.COM





# 600 TUNNEL AVE

BRISBANE, CA



## Property Highlights

Asking Price: \$0.50 Gross PSF ±130,680 SF


±3.00 acres Great site for fleet parking

#### KIDDER.COM





BRISBANE, CA



## Property Highlights


Asking Price: \$1.25 Gross PSF

±10,000 SF industrial building

#### KIDDER.COM



BRISBANE, CA



## Property Highlights

Asking Price: \$1.35 Gross PSF


±4,000 SF industrial building

One (1) drive-in door

#### KIDDER.COM



BRISBANE, CA



## Property Highlights

Asking Price: \$1.50 Gross PSF

6,000 SF industrial building

Small office available

One (1) loading dock


ADA access in the front

Previously a boxing gym

#### KIDDER.COM



BRISBANE, CA



## Property Highlights

Asking Price: \$1.60 Gross PSF

3,020 SF industrial building with 300 SF office space

#### KIDDER.COM



BRISBANE, CA



## Property Highlights

Asking Price: \$0.50 Gross PSF ±43,560 SF

±1 acre Great contractor yard or nursery

#### KIDDER.COM



## 3435 BAYSHORE BLVD

BRISBANE, CA



## Property Highlights

Asking Price: \$0.50 Gross PSF

±6.63 acres (±43,560 SF)

Perfect for drop yard or vehicle or fleet storage

Large site which can be graded and rocked

#### KIDDER.COM

