NAIOhio Equities

For Sale or Lease \$6.50 SF/Yr 93,548 SF Industrial Space



2040-2060 S Hamilton Rd

Columbus, Ohio 43232

Property Highlights

- Industrial Warehouse and Office For Lease
- · 89,760 SF Main Warehouse
- 3,788 SF Office Building
- 14 Dock-Doors
- 4 Drive-In Doors
- · Situated on 11.02 Acres
- 18' 22' Ceiling Height
- Outdoor Trailer Storage
- Zoned Manufacturing (M1)
- Convenient Access to I-70 and I-270
- · Lease Subject to Sale

Lease Rate: \$6.50 SF/Yr (NNN) Sale Price: \$7,995,000



For More Information

Mike Semon O: 614 629 5217 msemon@ohioequities.com

Dan Sheeran O: 614 629 5216 dsheeran@ohioequities.com

Dan Sheeran, Jr. O: 614 629 5228 djsheeran@ohioequities.com

We obtained the information above from sources we believe to be reliable. However, we have not verified its accuracy and make no guarantee, warranty or representation about it. It is submitted subject to the possibility of errors, omissions, change of price, rental or other conditions, prior sale, lease or financing, or withdrawal without notice. We include projections, opinions, assumptions or estimates for example only, and they may not represent current or future performance of the property. You and your tax and legal advisors should conduct your own investigation of the property and transaction.

NAIOhio Equities


For Sale or Lease \$6.50 SF/Yr 93,548 SF Industrial Space














We obtained the information above from sources we believe to be reliable. However, we have not verified its accuracy and make no guarantee, warranty or representation about it. It is submitted subject to the possibility of errors, omissions, change of price, rental or other conditions, prior sale, lease or financing, or withdrawal without notice. We include projections, opinions, assumptions or estimates for example only, and they may not represent current or future performance of the property. You and your tax and legal advisors should conduct your own investigation of the property and transaction.

NAIOhio Equities













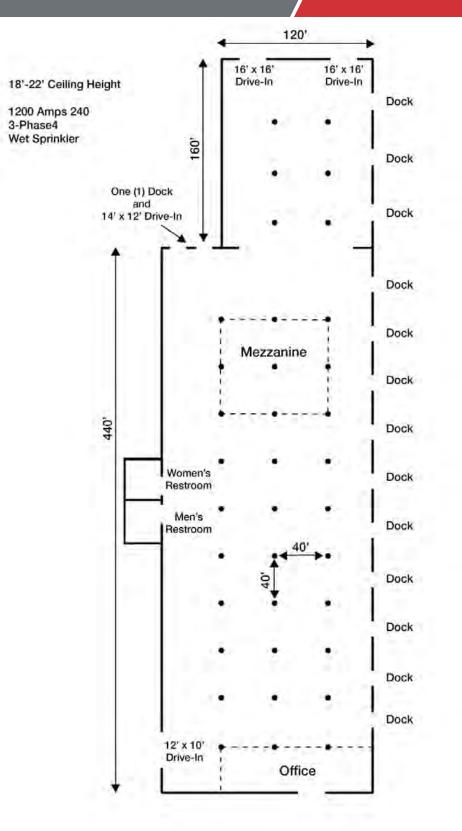


We obtained the information above from sources we believe to be reliable. However, we have not verified its accuracy and make no guarantee, warranty or representation about it. It is submitted subject to the possibility of errors, omissions, change of price, rental or other conditions, prior sale, lease or financing, or withdrawal without notice. We include projections, opinions, assumptions or estimates for example only, and they may not represent current or future performance of the property. You and your tax and legal advisors should conduct your own investigation of the property and transaction.

NOhio Equities

For Sale or Lease

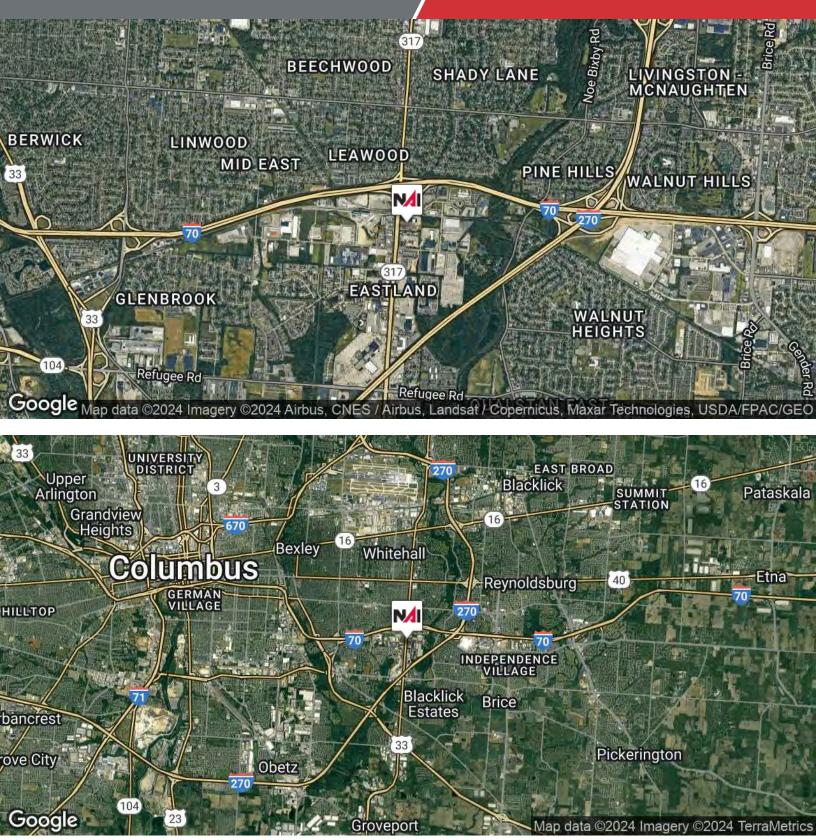
\$6.50 SF/Yr 93,548 SF Industrial Space



We obtained the information above from sources we believe to be reliable. However, we have not verified its accuracy and make no guarantee, warranty or representation about it. It is submitted subject to the possibility of errors, omissions, change of price, rental or other conditions, prior sale, lease or financing, or withdrawal without notice. We include projections, opinions, assumptions or estimates for example only, and they may not represent current or future performance of the property. You and your tax and legal advisors should conduct your own investigation of the property and transaction.

MOhio Equities

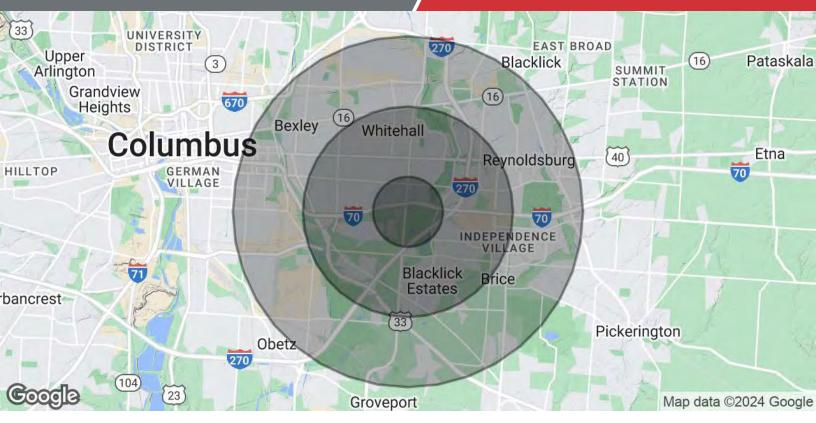
For Sale or Lease \$6.50 SF/Yr 93,548 SF Industrial Space



We obtained the information above from sources we believe to be reliable. However, we have not verified its accuracy and make no guarantee, warranty or representation about it. It is submitted subject to the possibility of errors, omissions, change of price, rental or other conditions, prior sale, lease or financing, or withdrawal without notice. We include projections, opinions, assumptions or estimates for example only, and they may not represent current or future performance of the property. You and your tax and legal advisors should conduct your own investigation of the property and transaction.

NOhio Equities

For Sale or Lease \$6.50 SF/Yr 93,548 SF Industrial Space



Population	1 Mile	3 Miles	5 Miles
Total Population	12,509	114,818	239,373
Average Age	33.9	36.1	36.1
Average Age (Male)	33.8	33.8	34.9
Average Age (Female)	35.5	36.7	37.1
Households & Income	1 Mile	3 Miles	5 Miles
Total Households	5,513	50,327	106,740
# of Persons per HH	2.3	2.3	2.2
Average HH Income	\$40,666	\$52,670	\$59,880
Average House Value	\$53,739	\$96,180	\$126,205

2020 American Community Survey (ACS)

We obtained the information above from sources we believe to be reliable. However, we have not verified its accuracy and make no guarantee, warranty or representation about it. It is submitted subject to the possibility of errors, omissions, change of price, rental or other conditions, prior sale, lease or financing, or withdrawal without notice. We include projections, opinions, assumptions or estimates for example only, and they may not represent current or future performance of the property. You and your tax and legal advisors should conduct your own investigation of the property and transaction.