RIVER PATH LANDING

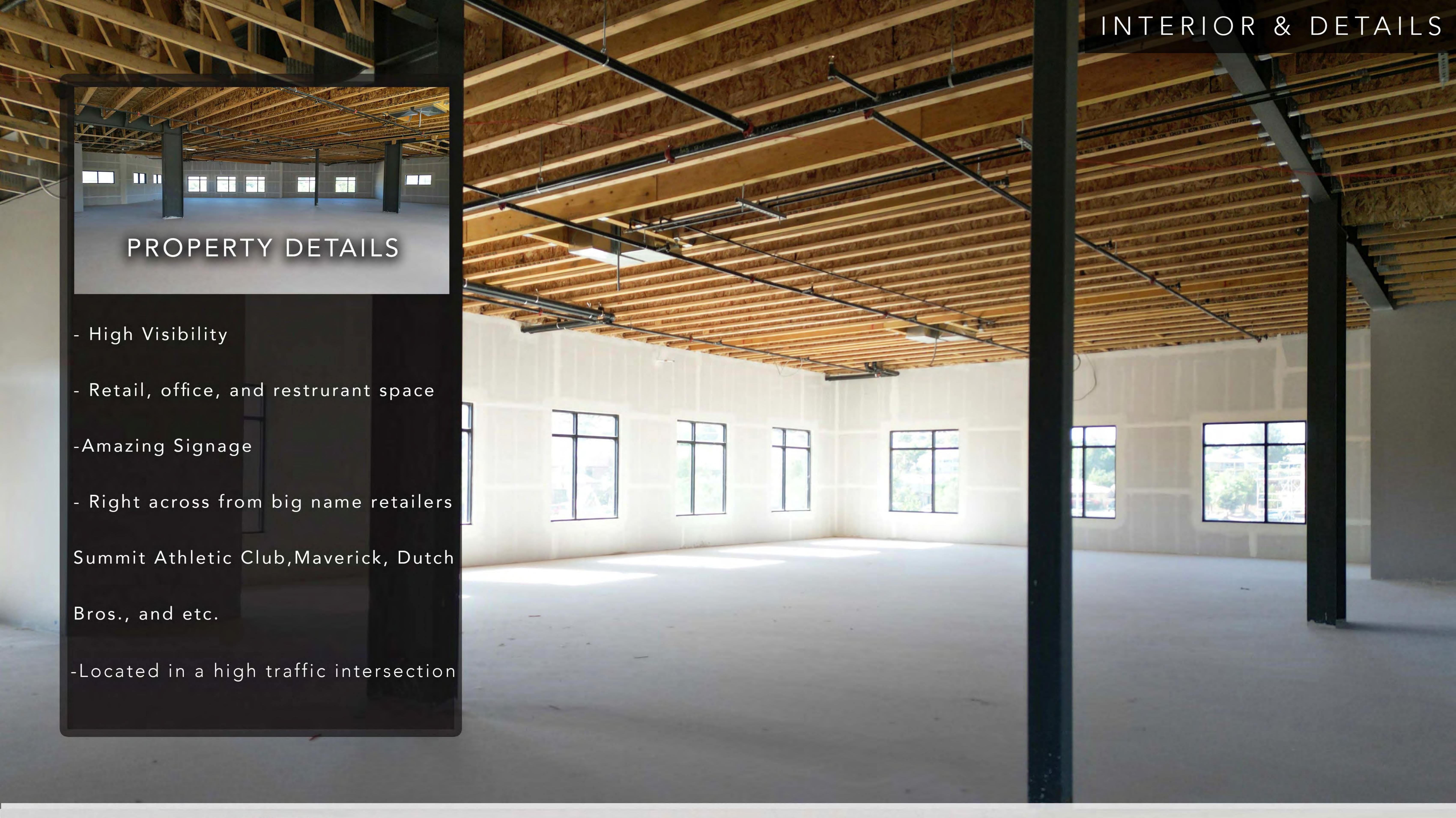




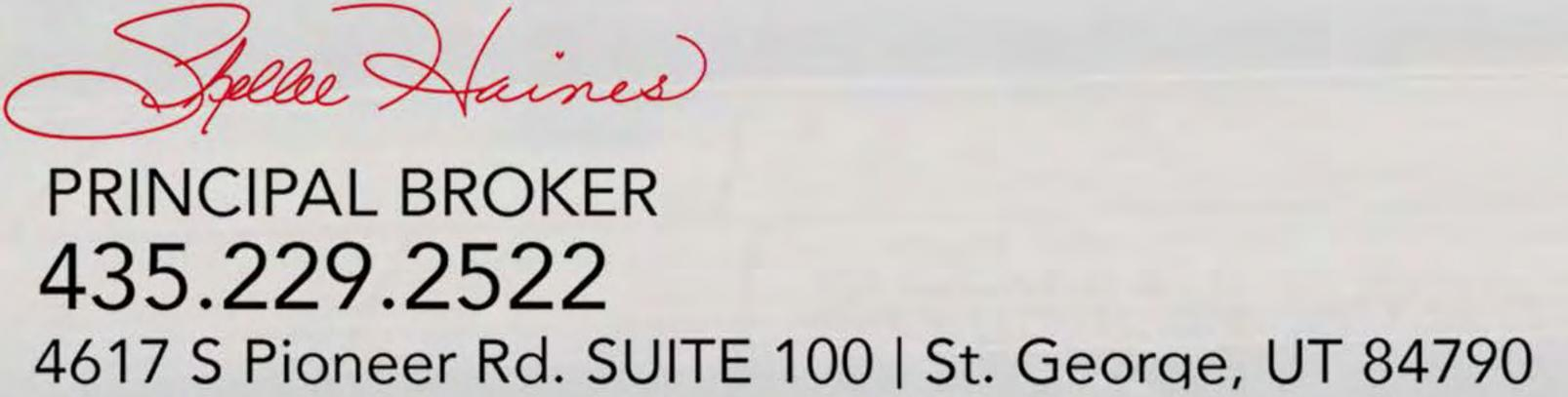


435.229.2522
4617 S Pioneer Rd. SUITE 100 | St. George, UT 84790
shellee@whitecrowrealestate.com

1479 GEORGE WASHINGTON BLVD







shellee@whitecrowrealestate.com







435.229.2522 4617 S Pioneer Rd. SUITE 100 | St. George, UT 84790 shellee@whitecrowrealestate.com 1479 GEORGE WASHINGTON BLVD

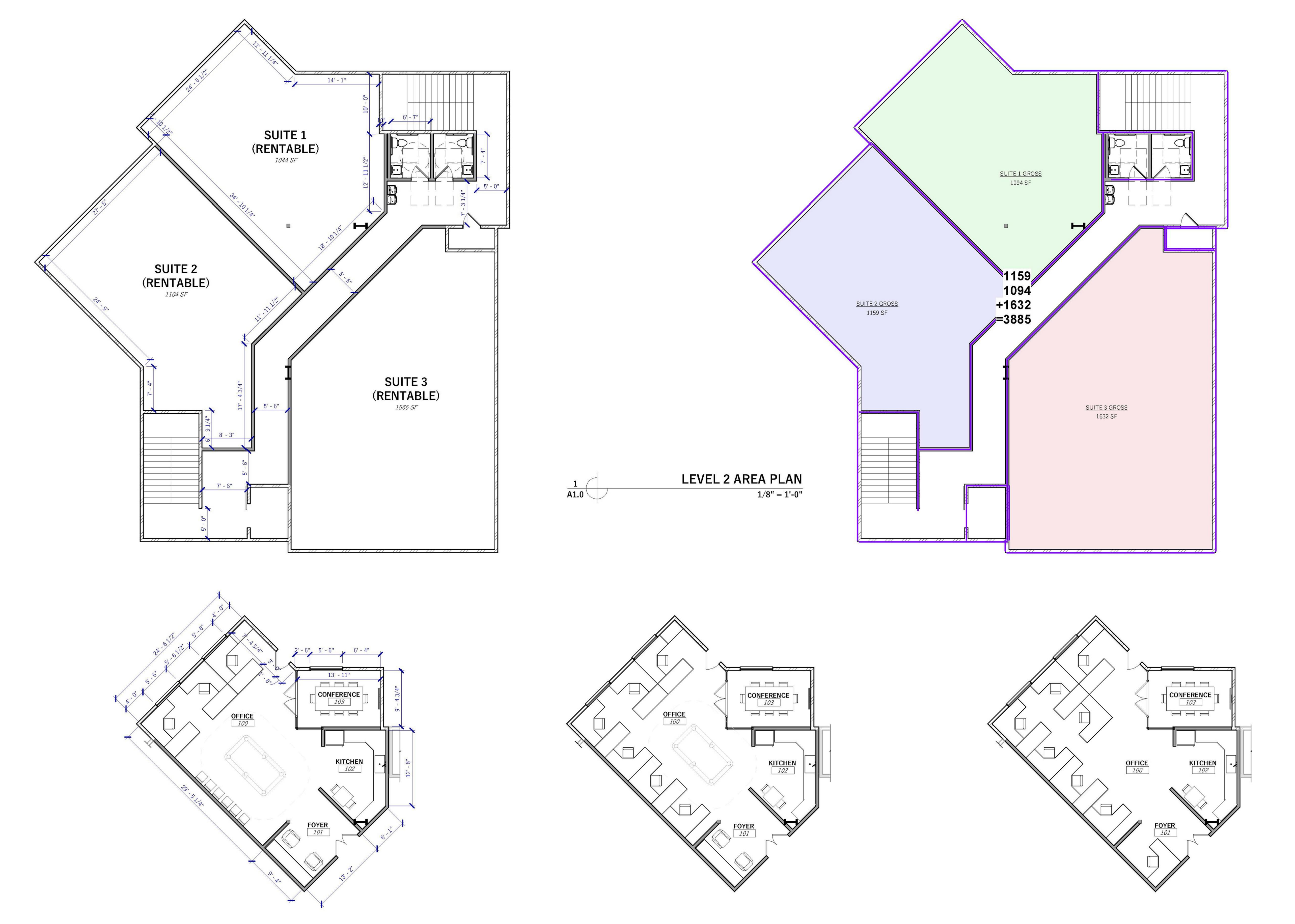
FIRST FLOOR AREA PLAN





435.229.2522
4617 S Pioneer Rd. SUITE 100 | St. George, UT 84790
shellee@whitecrowrealestate.com

LAYOUT OPTION





PRINCIPAL BROKER

435.229.2522
4617 S Pioneer Rd. SUITE 100 | St. George, UT 84790
shellee@whitecrowrealestate.com





PRINCIPAL BROKER

435.229.2522
4617 S Pioneer Rd. SUITE 100 | St. George, UT 84790
shellee@whitecrowrealestate.com

1479 GEORGE WASHINGTON BLVD

DEMOGRAPHICS

POPULATION

EST. POPULATION EST. HOUSEHOLDS EST. AVERAGE HH INCOME

MILE - 3,946 1 MILE - 1,960 1 MILE - \$86,635

3 MILE - 4,056 3 MILE - 5,692 3 MILE - \$107,763

5 MILE - 38,941 5 MILE - 14,008 5 MILE - \$110,970

TRAFFIC COUNT

River Road 27,000

1450 South 11,000

DISTANCES FROM MAJOR CITIES



102 MILES



302 MILES



387MILES













455.227.2522 4617 S Pioneer Rd. SUITE 100 | St. George, UT 84790 shellee@whitecrowrealestate.com 1479 GEORGE WASHINGTON BLVD