

# PROPERTY HIGHLIGHTS





#### **AVAILABILITY**

Premier medical opportunity 221,568 SF or 5.08 Acres of developable medical space



#### **REGIONAL HOSPITAL**

184 bed + 400 medical staffed regional hospital adjacent to property Owned by UHS, a Fortune 500 Company



#### **3 MILE RADIUS**

5.7M SF Retail Space 1M SF Office Space 4M SF Industrial Space 19,612 Households



### **LOCATION**

2 minute drive to 14 Freeway Surrounded by 382K SF of medical office space within 1 mile



#### **EMERGENCY ROOM**

Palmdale Regional ER 50,000+ Annual Visits



#### **TRAFFIC COUNTS**

Palmdale Blvd. 19,342 VPD 10th St. 19,499 VPD Trade Center Dr. 1,643 VPD



#### **POPULATION**

1 MILE 8,646 3 MILES 60,551 5 MILES 116,941



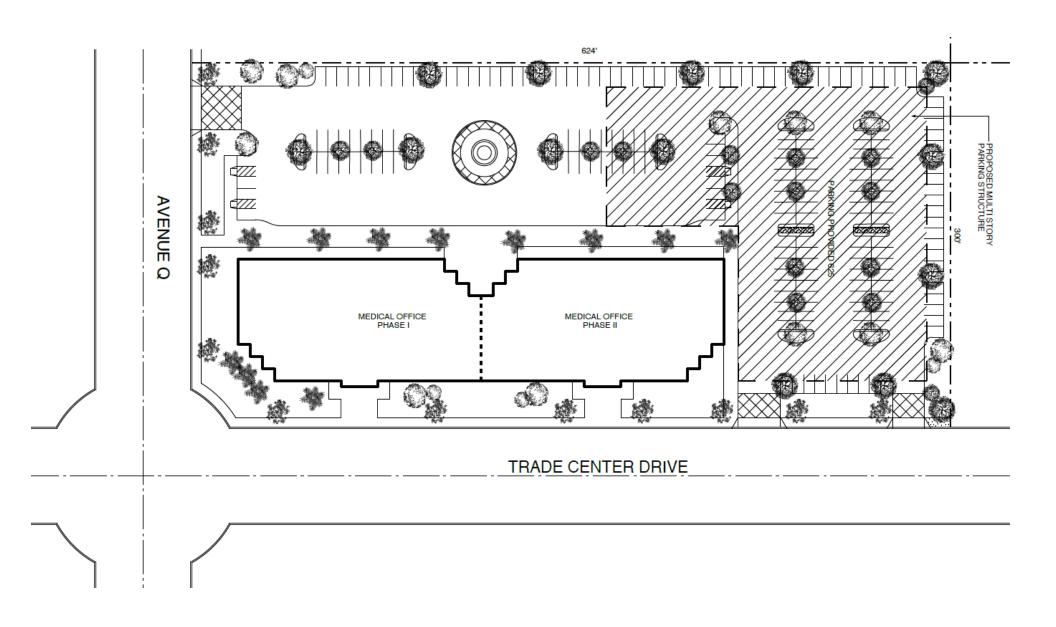
### **AVERAGE HH INCOME**

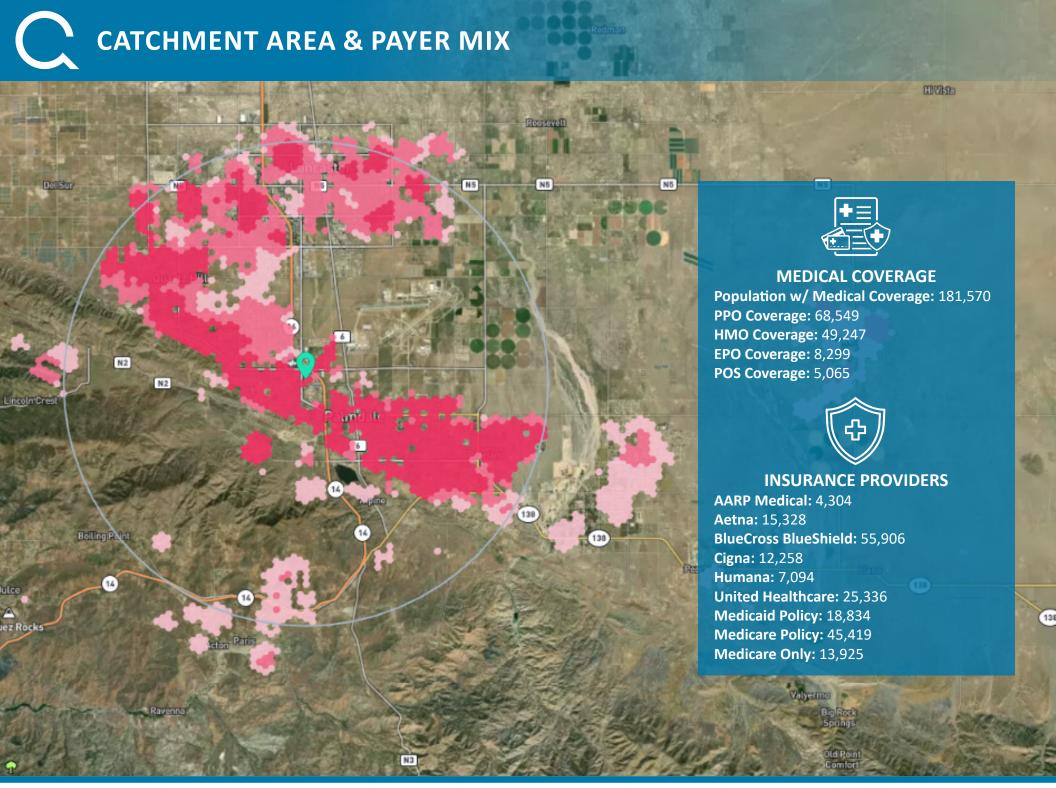
1 MILE \$76,339 3 MILES \$61,360 5 MILES \$63,393



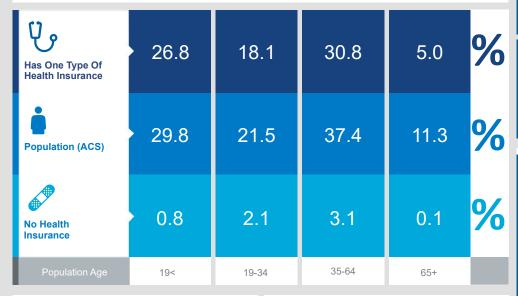
### **DAYTIME POPULATION**

1 MILE 5,955 3 MILES 22,044 5 MILES 33,485





# **8 MILE RADIUS**



#### **Population**



316,705
Civilian Noninstitutionalized Population (ACS)

**Exercise (Percent of Adults)** 



39.8%

Exercise at home 2+ times per week



13.5%

Exercise at club 2+ times per week

#### **Health Care Expenditure**



\$4,129
Annual Health Insurance Expenditures



\$2,090

Medical Care

#### Health Care (Consumer Spending)

Annual Expenditu

Blue Cross/Blue Shield \$1,073.9

Medicare Payments \$773.5

Physician Services \$254.9

Dental Services \$417.1

Eyecare Services \$68.5

Lab Tests/X-rays \$68.2

Hospital Room & Hospital Service \$203.6

Convalescent/Nursing Home Care \$34.8

# Media Popu

Medicare: Population 65+

13,925
Medicare Only

2,081

Direct-Purch & Medicare

5,960

Employer & Medicare

5,766
Medicare & Medicaid

Health Insurance Coverage (ACS)

Pop 19-34 Pop 35-64

VA Health Care

Medicare Only

Direct Purchase Ins

Employer Health Ins

0% 10% 20%

Percent



## **OVERVIEW**

Palmdale is a city located in northern Los Angeles County, California, United States. It is situated in the Antelope Valley region, which is located in the western Mojave Desert. Palmdale has a population of around 159,000 people and covers an area of approximately 106 square miles.

The city of Palmdale has an economy that is primarily driven by aerospace and defense, as it is home to the Air Force Plant 42 and major aerospace companies like Lockheed Martin, Northrop Grumman, and Boeing. Other major industries in Palmdale include healthcare, education, and retail.

The aerospace and defense industry is the largest employer in the region, providing thousands of high-paying jobs. This industry also supports a network of small businesses that provide support services and supplies to larger companies. The healthcare industry is also a significant employer in the area, with the Palmdale Regional Medical Center being a major healthcare provider. The retail industry in Palmdale is also growing, with the Antelope Valley Mall and many other retail centers providing numerous jobs.

Transportation in Palmdale, CA primarily relies on road networks, with the city being accessible by State Route 14, State Route 138, and State Route 18. The city also has a regional airport, the Palmdale Regional Airport, which serves general aviation and business aircraft. The nearest major airports are Bob Hope Airport in Burbank and Los Angeles International Airport, both of which are located about an hour's drive from Palmdale.

The city of Palmdale has a number of parks and recreation areas, including the Palmdale Amphitheater, which hosts concerts and events throughout the year. The city also has several golf courses, hiking trails, and sports facilities, as well as a range of shopping and dining options. Overall, Palmdale offers a mix of urban amenities and outdoor recreational opportunities, making it a popular destination for residents and visitors alike.

PRINCIPAL EMPLOYERS	<b>EMPLOYEES</b>
Lockheed Martin Corporation	4,300
Northrop Grumman Corporation	2,800
Antelope Valley Union High School District	2,000
Palmdale School District	1,300
Los Angeles County	1,200
City of Palmdale	1,100
Palmdale Regional Medical Center	800
Antelope Valley College	700
Walmart	500
Target	400





